

Honey as Nutrient and Functional Food,

Stefan Bogdanov

INTRODUCTION

As the only available sweetener honey was an important food for Homo sapiens since his very beginnings. Indeed, the relation between bees and Homo sapiens started as early as stone age ¹⁰⁵. In order to reach the sweet honey, man was ready to risk his life (Figure 1). Already the first written reference to honey, a Sumerian tablet writing, dating back to 2100-2000 BC, mentions honey's use as a drug and an ointment ¹⁰⁴, see Chapter 1 on Honey and History. In most ancient cultures honey has been used for both nutritional purposes and for medicine ^{32, 104, 106, 180}. According to the bible, the wise Solomon has said: "Eat honey my son, because it is good" (Old Testament, proverb 24:13). The belief, that honey is a nutrient, drug and an ointment has been carried into our days. For a long time in human history it was the only known sweetener, until industrial sugar production began to replace it after 1800 ¹⁰⁴. In the long human history honey has been not only as a nutrient but also as a medicine ¹⁸⁰. A medicine branch, called apitherapy, has developed in recent years, offering treatments for many diseases by honey and the other bee products (see Chapter 7).

At present the annual world honey production is about 1.2 million tons, which is less than 1% of the total sugar production. Today, honey is one of the last untreated natural foods. The consumption of honey differs strongly from country to country. In the major honey producing and exporting countries China and Argentina the annual consumption is small: 0.1 to 0.2 kg per capita. It is higher in developed countries, where the home production does not always cover the market needs. In the European Union, which is both a major honey importer and producer, the annual consumption per capita varies from medium (0.3-0.4 kg) in Italy, France, Great Britain, Denmark, Portugal to high (1-1.8 kg) in Germany, Austria, Switzerland, Portugal, Hungary, Greece, while in overseas countries such as USA, Canada and Australia the average per capita consumption is 0.6 to 0.8 kg/year (see Honey Chapter on this homepage)

Different surveys on nutritional and health aspects of honey have been compiled ^{20, 33, 37, 157, 164, 250, 255}

COMPOSITION AND NUTRITIONAL REQUIREMENTS

Carbohydrates

Main sugars are the monosaccharides fructose and glucose. Beyond the two monosaccharides, about 25 different oligosacharides have been detected, between them nutrition relevant ones such as panose, 1-kestose, 6-kestose, palatinose ^{117, 323}. The principal oligosaccharides in blossom honey are the disaccharides sucrose, maltose, trehalose and turanose. Honeydew honey compared to blossom honey contains higher amounts of oligosaccharides, and also trisaccharides such as melezitose and raffinose. During digestion the principal carbohydrates fructose and glucose are quickly transported into the blood and can be utilized for energy requirements of the human body. A daily dose of 20 g honey will cover about 3% of the required daily energy

Proteins, enzymes and amino acids

Honey contains about 0.5% proteins, mainly enzymes and amino acids. Its contribution to human protein intake is marginal with respect to quantity (Table 2).

Three main honey enzymes are diastase (amylase), decomposing starch or glycogen into smaller sugar units, invertase (sucrase, glucosidase), decomposing sucrose into fructose and glucose, as well as glucose oxidase, producing hydrogen peroxide and gluconic acid from glucose. Since the saliva yields a sufficiently high activity of amylase and glucose oxidase, honey's contribution to sugar digestion is of minor importance. Honey glucose oxidase producing hydrogen peroxide, might exert an antibacterial effect in the oral cavity.

Table 1. **A. Main honey nutrients**, after ⁷⁴: B **Vitamins in honey**, according to ^{74, 100, 101, 114}

Ingredient		Amount	Recommended Da		Daily Intake ¹
		in 100 g	1-4 years old	4-15 years old	After 15 years old
Carbohydrates	kcal	300	1000- 1100	1400-2700	2400-3100
Proteins	g	0.5	13-14	17-46	44-59
Fats	g	0	-	-	-
Minerals	mg				
Sodium (Na)		1.6-17	300	410-550	550
Calcium (Ca)		3-31	600	700-1200	1000-1200
Potassium (K)		40-3500	1000	1400-1900	2000
Magnesium (Mg)		0.7-13	80	120-310	300-400
Phosphorus (P)		2-15	500	600-1250	700-1250
Zinc (Zn)		0.05-2	3	5-9.5	7-10
Copper (Cu)		0.02-0.6	0.5-1	0.5-1	0.5-1
Iron (Fe)		0.03-4	8	8-15	10-15
Manganese (Mn)		0.02-2	1-1.5	1.5-5	2-5
Chromium (Cr)		0.01-0.3	0.02-0.06	0.02-0.1	0.03-1.5
Selenium (Se)		0.002-0.01	0.001- 0.004	0.001-0.006	0.003-0.007
Vitamins		mg/kg			
Phyllochinon (K)		ca. 0.025	15	20-50	60-70
Thiamin (B ₁)		0.02-0.9	0.6	0.8-1.4	1-1.3
Riboflavin (B ₂)		0.01-0.9	0.7	0.9-1.6	1.2-1.5
Niacin ² (B ₃)		0.10-2.7 (170-355)*	7	10-18	13-17
Panthothenic acid (B ₅)		0.02-1.9	4	4-6	6
Pyridoxin (B ₆)		0.01-0.32	0.4	0.5-1.4	1.2-1.6
Folic acid (B ₉)		0.01-0.7	0.2	0.3	0.4
Ascorbic acid (C)		0.1-2.5 (52-62)*	60	70-100	100

² Niacin equivalents: 1 mg nicotinamide = 1 mg niacin = 60 mg tryptophan (= niacin-precursor), *- according to Chua et al. ¹⁰⁰ for Malaysian honey

Table 2 Other trace elements in honey, after 74

Element	mg/100 g	Element	mg/100 g
Aluminium (Al)	0.01-2.4	Lead (Pb)*	0.001-0.03
Arsen (As)	0.014-0.026	Lithium (Li)	0.225-1.56
Barium (Ba)	0.01-0.08	Molybdenum (Mo)	0-0.004
Boron (B)	0.05-0.3	Nickel (Ni)	0-0.051
Bromine (Br)	0.4-1.3	Rubidium (Rb)	0.040-3.5
Cadmium (Cd)*	0-0.001	Silicium (Si)	0.05-24
Chlorine (Cl)	0.4-56	Strontium (Sr)	0.04-0.35
Cobalt (Co)	0.1-0.35	Sulfur (S)	0.7-26
Floride (F)	0.4-1.34	Vanadium (V)	0-0.013
Iodine (I)	10-100	Zirkonium (Zr)	0.05-0.08

^{*-} elements regarded as toxic, can be partially of anthropological origin

Vitamins, minerals and trace compounds

The amount of vitamins and minerals is small and the contribution of honey to the recommended daily intake (RDI) of the different trace substances is marginal (Table 2). It must be born in mind that different unifloral honeys contain different amounts of minerals ⁵⁸. A possible exception is the high content, measured in Malaysian honey ¹⁰⁰.

Honey contains a number of other trace elements. From the nutritional point of view the minerals chrome, manganese and selenium are of nutritional importance, especially for children of the age of 1 to 15 year. The elements sulphur, boron, cobalt, fluorine, iodine, molybdenum and silicon can be important in human nutrition too, although there are no RDI values proposed for these elements (Table 2).

Honey contains 0.3-25 mg/kg choline and 0.06 to 5 mg/kg acetylcholine ¹⁶⁴. Choline is an essential for cardiovascular and brain function, and for cellular membrane composition and repair, while acetylcholine acts as a neurotransmitter.

Aroma compounds, taste-building compounds and polyphenols

There is a wide variety of honeys with different tastes and colours, depending on their botanical origin ¹⁰⁷. The sugars are the main taste-building compounds. Generally, honey with high fructose content (e.g. acacia) are sweet compared to those with high glucose concentration (e.g. rape). Beyond sugars the honey aroma depends on the quantity and quality of honey acids and amino acids. In the past decades some research on honey aroma compounds has been carried out and more than 500 different volatile compounds have been identified in different types of honey. Indeed, most aroma building compounds vary in the different types of honey depending on its botanical origin ⁷⁵. Honey flavour is an important quality for its application in food industry and also a selection criterion for consumer's choice.

Polyphenols are another important group of compounds with respect to appearance and functional properties. 56 to 500 mg/kg total polyphenols were found in different honey types, depending on the honey type ^{19, 152}. Polyphenols in honey are mainly flavonoids (e.g. quercetin, luteolin, kaempferol, apigenin, chrysin, galangin), phenolic acids and phenolic acid derivatives ³³⁹. The flavonoid content can vary between 2 and 46 mg/kg of honey and was higher in samples produced during dry season with high temperatures ¹⁹¹. The polyphenols are responsible for the antioxidant properties of honey.

ATHLETIC PERFORMANCE



The physiological action of gel and powdered forms of honey as a carbohydrate source for athlete performance, mainly cycling one, was studied recently under controlled conditions by Kreider and coworkers ^{124, 126, 200-202, 204}. Honey increases significantly the heart frequency and the blood glucose level during performance ²⁰⁵. It did not promote physical or psychological signs of hypoglycemia in fasted subjects ^{202, 221}, during resistance training ¹²⁴ or following resistance training ^{124, 125}. In another trial the effect of low and high glycemic index carbohydrate gels and honey were tested on 64 km cycling performance ^{126, 205}. Both high (glucose) and low GI

(honey) gels increased cycling performance, honey being slightly better than glucose. The carbohydrate profile and GI response of honey was identical to that of a popular sports gel^{202, 299}. According to these authors honey is well tolerated and can be an effective carbohydrate source for athletic performance. Summarising the research on honey and sport nutrition it is recommended that the amount of honey should be adapted to the body weight and to the ingestion time before exercise ²⁰⁰:

- 4 hours before exercise: ingest 4 g per kg body weight
- 1 hour before exercise: ingest 1 gram per kg body weight
- 10 minutes before exercise: ingest 0.5 g per kg body weight
- During exercises 30 to 60 g can be ingested during each hour of exercise.

After physical exercise or competition carbohydrates should be supplemented by protein for optimal recovery. Dry honey, combined with whey protein was found to be more effective than protein combinations with glucose or maltodextrin ²⁰⁰. For optimal recovery athletes should consume about 1 g honey per kg body weight within 15 minutes and repeat this procedure for the next 4 to 6 hours. Combining of honey with

protein (3:1) may help to inhibit protein catabolism after the exercise 200 . The results by Kreider and coworkers $^{124, 126, 200-203}$ should be confirmed by other researchers.

GLYCEMIC INDEX, GLUCOSE AND FRUCTOSE

Honey and Obesity

Due to its caloric content, it is expected that honey consumption causes obesity. However, there are reports that honey consumption triggers the release of apetite regulating hormones 213 It was shown that consumption of one tablespoon of honey in warm water 1-2 ours after dinner diminished the hunger feeling of obese individuals, who lost weight during the treatment within one month 193 . Lemon juice with honey has a long tradition of use during fasting. During a 4 day fasting with 300 ml of lemon juice (half a lemon 290 ml water and a teaspoon of honey) led to a significant weight reduction of 2 kg and of free fat and total blood cholesterol 320

Glycemic index and diabetes

Glycemic index

The impact of carbohydrates on human health is discussed controversially especially the understanding of how the carbohydrate content of a given food affects blood glucose levels. Today, the dietary significance of carbohydrates is often indicated in terms of the glycemic index (GI). Carbohydrates having a low GI induce a small increase of glucose in blood, while those with high GI induce a high blood glucose level. Fructose, besides glucose the main honey sugar, has a GI of 19, sucrose: 68. Theoretically high-fructose honeys like acacia, tupelo, chestnut, thyme, calluna should have a relatively lower GI. The only comprehensive data on honey GI is the one presented in table 3. It is based mainly on data of different Australian honeys 42, 145. There was a significant negative correlation between fructose content and GI is probably due to the diverse fructose/glucose ratios of the various honey types testes. It is known that unifloral honeys have varying fructose content 145, 286. Indeed, there is a significant negative correlation between honey GI and fructose concentration (Arcot & Brand-Miller, 2005). Some honeys, e.g. acacia and yellow box, with relatively high concentration of fructose, have a lower GI than other honey types (Table 3). A negative correlation between GI and fructose was established, while there was no significant correlation between GI and the other honey sugars. In a study with four North American honeys with different fructose content the resulting GI values were higher than those of the Australian study and varied between 69 and 74 ¹⁷³. In another US investigation the GI of a honey of an unidentified botanical origin was found to be 35²⁰². A study with German monofloral honeys in 2008 revealed GI values lying between 49 and 89^{62, 113}, while one with Turkish monofloral ones from 2016 yielded values from 45 to 69⁴⁵ In these studies citrus, acacia, chestnut, linden heather and thyme honeys had GI between 45 and 55. A German rape honey had a GI of 64 while a German honeydew honey had the highest GI with 89, which was probably due to its high melezitose content.

In experiments with humans Ahmad et al showed that the honey induced glucose rise in blood is less pronounced that that after intake of artificial honey control and glucose⁹.

The effect of ingestion of a 75 g sugar solution containing linden honey or fructose/glucose control on serum insulin and C-peptide values of healthy humans was examined. These parameters were significantly lower for honey. The mean serum glucose concentration was also lower for honey, but direct comparisons at the various times showed no significant differences between the honey and the control. However, the area under the concentration-time profile for glucose response was lower for the honey than the control ²⁶⁶

The GI concept claims to predict the role of carbohydrates in the development of obesity²²⁶, meaning that low GI honeys could be a valuable alternative to high GI sweeteners. In order to take into consideration the quantity of ingested food, a new term, the glycemic load, is introduced. It is calculated as the glycemic index multiplied with the carbohydrate content in a given portion, divided by 100. Values lower than 10 are considered low, 10 to 20 are intermediate ones and above 20 belong to the category "high". For an assumed honey portion of 25 g the glycemic load of most honeys is low and some are in the intermediate range (Table 3).

Diabetes

The GI concept was developed to provide a numeric classification of carbohydrate foods on the assumption that such data would be useful in situations in which glucose tolerance is impaired. Therefore food with low GI should provide benefits with respect to diabetes and to the reduction of coronary heart disease¹⁷⁹. Thus,

consumption of honeys with a low GI, e.g. acacia honey might have beneficial physiological effects and could be used by diabetes 2 patients.

Diabetes 2 type

This diabetes type is not dependent on insulin. Honey was well tolerated by patients with diabetes of unspecified type⁵⁷ and on diabetes type-2 patients^{77, 190, 307}. According to a recent study, long term consumption of food with a high GI is a significant risk factor for type-2 diabetes²²⁴, while relatively high amounts from 70 to 90 g honey were administered without any problems for the type 2 diabetes ^{8, 25}, or even had favourable effects on such patients²⁵.

In a clinical trial published in 2016 150 g honey per patient was administered daily (n=20). Honey consumption resulted in more hyperglycemia in these patients, but without diabetic ketoacidosis (DKA) or hyperglycemic hyperosmolar state (HHS). Longer-term honey consumption resulted also in weight reduction in all the patients, and control of the blood pressure in the patients, who had hypertension before the honey intervention. The median duration of the honey intervention, without anti-diabetic medicines was 1.09 years, with a range from 0.42 to 13.5 years. Ten of the 20 patients continued the honey intervention for more than 1 year, whereas the other 10 continued the intervention for one year or less. The only cause of the discontinuation of the honey intervention was persistent hyperglycemia. Despite persistent hyperglycemia in all the patients, and persistence of the dyslipidemia in the patients, who had dyslipidemia before the intervention, the macro-vascular complications, particularly the coronary heart disease (CHD), did not develop in any of them. On the contrary, the cardiovascular status improved in the patients, who had CHD before the intervention. However, micro-vascular complications developed in two patient volunteers, who continued the honey intervention, without medicines, for more than 8 years.⁴

It is important to study not only the short term effect but also the long term ones on diabetes 2 patients. The results of this study demonstrate that 8-week consumption of honey can provide beneficial effects on body weight and blood lipids of diabetic patients. On the other hand, haemoglobin A (1C) values increased, meaning that a cautious consumption of honey is recommended⁵⁰

Diabetes type 1

Diabetes type 2 depends on insulin and is an autoimmune disease. Honey seems to be also well tolerated by type 1 diabetes patients. Honey caused a higher c-peptide increase than comparable amounts of sucrose or glucose⁵. The c-peptide is a mass of the insulin increase in blood.

It has been also hypothesised that fructose might contribute to the positive effect of honey on diabetis¹³³. Also, it was shown that honey (Gelam honey from Malaysia) induced differential expression of MAPK, NF-kappa B, IRS-1 (ser307), and Akt in HIT-T15 cells and exerts protective effects against diabetes-and hyperglycemia-induced oxidative stress by improving insulin content and insulin resistance⁵⁴.

On the other hand it was found that linden honey caused lower c-peptide increase than comparable amounts of a fructose/glucose mixture ²⁶⁶. The contradiction between the two studies should be resolved.

Table 3. Glycemic index (GI) and glycemic load (GL) for a serving (25 g) of honey, after 42, 145

1 4010 01 01 01 01 11 (01)	W1107 8-7 0011110 1000	u (0 <u>=</u>) 101 u .	-) 8	8) 01 110110	, ,
	honey origin	Fructose	GI	\mathbf{AC}	GL (per
		g /100 g		g/serving	serving)
Acacia (black lockust)*	Romania	43	32	21	7
Yellow box	Australia	46	35±4	18	6
Stringy bark	Australia	52	44 <u>+</u> 4	21	9
Red gum	Australia	35	46±3	18	8
Iron bark	Australia	34	48±3	15	7
Yapunya	Australia	42	52±5	17	9
Pure Australia	Australia		58±6	21	12
Commercial blend	Australia	38	62±3	18	11
Salvation June	Australia	32	64±5	15	10
Commercial blend	Australia	28	72±6	13	9
Honey of unspecified origin	Canada		87±8	21	18
average		55	55±5	18	10
Glucose			100		
Fructose			19		

AC = available carbohydrate

Fructose

Fructose is the main sugar in most honeys (Table 1). An over-consumption of fructose in today's American diet, mainly in the form of high-fructose corn syrup, is suspected to be one of the main causes for overweight problems¹³⁰. After reviewing clinical studies these authors found that fructose ingestion leads to a rise of de-novo lipogenesis, which finally has an unfavourable effect on energy regulation and on body weight.

In rat feeding experiments the hypertriglyceridemic effect observed after intake of fructose alone does not take place after feeding of honey fructose. Compared to rats fed with fructose, honey-fed rats had higher plasma α -tocopherol levels, higher α -tocopherol/triacylglycerol ratios, lower plasma NO_x concentrations and a lower susceptibility of the heart to lipid peroxidation. These data suggest a potential nutritional benefit of substituting fructose by honey in the ingested diets ⁸⁹.

It was shown that in patients with hypertriglyceridemia, artificial honey increased TG, while honey decreased TG ¹⁶. Recently it was found out that feeding rats by 10 % honey solution decreased the weight of the rats by decreasing their feeding frequency⁶⁷.

Feeding of honey or sugar to Wistar rats resulted both in increase of weight in comparison to controls. Sucrose fed fat cells were significantly larger than the honey fed ones.³⁰¹

Honey ingestion by humans leads to a rise of blood fructose concentration: in one case (rape honey), this rise was lower than that achieved after fructose/glucose controls, in the other cases it was same as after the controls (acacia honey). Fructose metabolism may be inhibited by unidentified substances present in the rapeseed honey²⁶⁵

Fructose intolerance or incomplete absorption

It was shown that ingestion of 50 and 100 g honey by normal humans has a laxative effect due to incomplete fructose absorption^{211, 212}. However these are quite large doses rarely ingested in normal honey consumption. On the other hand, in cases of fructose intolerance due to different disorders (fructosurea, hereditary fructose intolerance, metabolic deficiency) honey consumption is not recommended³²⁷

In the case of irritable bowel syndrome (IBS) high fructose foods, and also honey, are generally not recommended ^{116, 267}. However consumption of small quantities of glucose rich honeys should pose less problems or might be unproblematic.

Summarising the above research, honey has probably no or a weak effect on obesity compared to pure fructose. However, there is need of further tests with human nutrition studies, carried with a variety of unifloral honeys.

On the other hand caution is necessary when ingesting higher honey quantities or in cases of fructose intolerance of malabsorption.

INFANT NUTRITION



The application of honey in infant nutrition used to be a common recommendation during the last centuries and there are some interesting observations reported. Infants on a diet containing honey had better blood building and a higher weight increase compared to a diet without honey¹⁴⁷. Honey was better tolerated by babies than sucrose ²⁶² and compared to a water based placebo significantly reduced crying phases of infants ²⁹⁷. Infants have a higher weight increase when fed by honey than by sucrose, and showed less throw up than the sucrose controls ²⁵⁷. Compared to sucrose, ingestion of honey by infants resulted in an increase of haemoglobin content, better skin colour while no digestion problems were

encountered^{331, 340}. Infants exposed to a honey regimen had a better weight increase and during the regimen were less susceptible to diseases than infants fed normally or infants given blood building agents ¹⁴⁷.

The positive effects of honey in infant diet are attributed to effects on the digestion process. One possible cause is the well established effect of oligosaccharides on *B. bifidus* ³⁰⁰. When fed on a mixture of honey and milk infants showed a regularly steady weight gain and had an acidophilic microorganism flora rich in *B. bifidus* ¹⁶⁷. In an other experiment with honey and milk it was shown that the infants were suffering less frequently from diarrhoea, and their blood contained more haemoglobin compared to a diet based on sucrose

sweetened milk³³¹. Feeding honey to infants improved calcium uptake into the blood, resulting in lighter and thinner faeces⁶⁴.

There is a health concern for infants regarding the presence of *Clostridium botulinum* in honey. Since the presence of this bacterium in natural foods is ubiquitous and honey is a non sterilized packaged food from natural origin the risk of a low contamination cannot be excluded. Spores of this bacterium can survive in honey, but they cannot build toxin. But in the stomach of infants younger than one year the bacteria spores from honey can survive, grow, and theoretically build the toxin. On the other hand humans older than 12 months can ingest honey without any risk. In some cases, infant botulism has been explained by ingestion of honey ^{103, 243, 263, 333}. In Germany about one case of infant botulism per year is reported ²⁶³. As a result of the reported infant botulism cases some honey packers (e.g. the British Honey Importers and Packers Association) place a warning on the honey label that "honey should not be given to infants under 12 months of age". Recently, a scientific committee of the EU has examined the hazard of *Cl. botulinum* in honey. It has concluded, that no microbiological examinations of honey are necessary, as the incidence of *Cl. botulinum* is relatively low and tests will not prevent infant botulism. In the EU countries the health authorities have not issued a warning label on honey pots. Also, the counter-indication of honey in nourishing of infants in developing countries has been questioned ¹³⁹.

For safety reasons honey should be given only to infants older than 1 year

FUNCTIONAL PROPERTIES

The functional properties of honey are tested in animals and cell cultures. They are discussed in detail in separate sections and are summarised in the following table:

Effect	Tested honey type
Antibacterial, antifungal and antiviral	Different honey types
Antioxidant and hepatoprotective	Different honey types
Anti-inflammatory	Different honey types
Anticancerogenic and antimutagenic	Different honey types
Radioprotective	Tualang and Gelam honey
Immunoactivating and immunosuppressive	Different honeys, often unspecified
Antiatherogenic	Different honeys, often unspecified
Probiotic and prebeiotic	Different honey types
Antinociceptive	Different honey types
Anti-neurogenerative	Different honey types
Anti-osteporosis	Tualang and honey of a unspecified floral origin
Improves the renal funciont	Honey of a unspecified floral origin
Improves the spatial memory of rats	Honeydew honey
Anxiolytic, antinociceptive, anticonvulsant, antidepressant	Different Nigerian honey of specified floral origin
Improves the fertility of rats	Tualang, Malaysia and Palestine honey

ANTIMICROBIAL PROPERTIES

The antimicrobial action of honey has been extensively reviewed in 1992 by Molan^{252, 253} and in 2011 by Al-Waili et al. ¹⁷. It has both a direct and an indirect action.

Indirect antimicrobial action

Honey can fight microbial infection by its immuno-activating, anti-inflammatory and prebiotic activity.

Direct antimicrobial action



Honey inhibits the growth of microorganisms and fungi. The antibacterial effect of honey, mostly against gram-positive bacteria, is very well documented ^{70, 251, 252, 254}. Both bacteriostatic and bactericidal effects have been reported, against many strains, many of which are pathogenic (Table 5).

In 1937 Dold et al. determined the antibacterial acivity as inhibine. The antibacterial assay carried out with *Staph. aureus* was sensitive to hydrogen peroxide. Researchers using this method found a good

correlation between the capacity of honey to produce peroxide and the inhibine value. Honey glucose oxidase produces the antibacterial agent hydrogen peroxide ³⁵⁷, while another enzyme, catalase breaks it down¹²⁰. Honey with a high catalase activity have a low antibacterial peroxide activity^{70,71}. White established a good correlation between the peroxide accumulation capacity and the antibacterial activity expressed as inhibine^{122,356}. Lavie was the first to postulate the existence of other antibacterial substances in honey²¹⁴.

Table 4 Infections caused by bacteria that have found to be sensitive to honey 251, 254

Pathogen	Infection caused
Bacillus anthracis	anthrax
Corynebacterium diphtheriae	diphtheria
Escherichia coli	diarrhoea, septicaemia, urinary infections, wound infections
Haemophilus influenzae	ear infections, meningitus, respiratory infections, sinusitis
Klebsiella pneumoniae	pneumonia
Mycobacterium tuberculosis	tuberculosis
Proteus sp.	septicaemia, urinary infections
Pseudomonas aeruginosa	urinary infections, wound infections
Salmonella sp.	diarrhoea
Salmonella cholerae-suis	septicaemia
Salmonella typhi	typhoid
Salmonella typhimurium	wound infections
Serrata marcescens	septicaemia, wound infections
Shigella sp.	dysentery
Staphylococcus aureus	abscesses., boils, carbuncles, impetigo, wound infections
Streptococcus faecalis	urinary infections
Streptococcus mutans	dental carries
Streptococcus pneumoniae	ear infections, meningitis, pneumonia, sinusitis
Streptococcus pyogenes	ear infections, impetigo, puerperal fever, rheumatic fever, scarlet fever, sore throat, wound infections
Vibrio choleriae	cholera
Actin. pyogenes, Kleb. Pneum., Noc. asteroids, Staph. aureus, Streptoc. agal., dysgal.,	mastitis
Epiderm floccosum, Microsp. canis, M., gypseum, Trichoph. rubrum, T. tonsurans, T. mentagr. var.	tinea
E coli, Salmonella, Shigella, Vibrio, Hel. pylori	peptic ulcer

Honey has been tested generally on individual bacteria, but it is able to inhibit a mixture of highly concentrated different human pathogen bacteria²⁷

Different microbes present on the skin were also inhibited by the action of honey²⁴²

Different antibacterials increase the efficiency of action and reduce the chances for bacterial resistence

It was reported that depending on the antibacterial test it is possible to differentiate between the peroxide and non peroxide antibacterial action. Using this test different types of antibacterial substances have been determined, the chemical identity of which remains to be determined. The substances have different chemical characteristics: acidic, basic or neutral and that the main non-peroxide antibacterial activity is acidic⁷⁰.

Studies with Malaysian Tualang honey showed also, that the main non-peroxide antibacterial activity is acidic ¹⁹⁵. Interestingly, honey acts best against bacteria in acedic medium. This is important from therapeutic point of view as the wound medium is also acidic ²⁴

Truchado et al, using another antibacterial test measured also mainly non-peroxide antibacterial activity³⁴². Thus, depending on the antibacterial test different types of antibacterial activity can be determined. Summarising, antimicrobial effect of honey is due to different substances and depends on the botanical origin of honey ^{70, 251, 252, 254}. There are non-peroxide antibacterial substances with different chemical origin, e.g. and compounds with different chemical properties:

- 1. Phenolics and flavonoids, present in honey are also likely candidates, as many of them have been shown to have antibacterial activity ^{30, 108, 137, 189, 230, 259, 353}, but in one study no correlation between honey phenolics and antibacterial action ³⁴². In a study with Cuban unifloral honeys honeys with higher phenolic content tended to have a higher antibacterial activity ³⁵
- 2. The high sugar concentration of honey²⁶⁴, and also the low honey pH³⁶³ can be responsible for the antibacterial activity.
- 3. Undetermined components of the water and methanolic extract of chestnut honey inhibit pathogenic bacteria like *Erwinia carotovora*, *Yersinia enterocolitica*, and *Aeromonas hydrophila* interfering in the quorum signal (QS) system of bacteria. The bacterial QS system is thought to determine the virulence of bacteria. The substances are thought to belong to the carbohydrate fraction of honey ³⁴¹.
- 4. Carbohydrate break-down Maillard products, present in Canadian honey^{83, 87} and probably also in any honey, have an antibacterial activity. These substances are also present in fresh honey.
- 5. Antibacterial aromatic acids ³⁰⁴ and 10-HDA, the main royal jelly acid with antibacterial properties ¹⁷⁴ have also been found in honey.
- 6. An antibacterial honey protein as defensin-1, which originates in royal jelly, was also found in honey²⁰⁸.
- 7. Honey bacteria produce antibiotic-like antifungal peptide compounds, e.g. bacillomycin F ^{217, 218}
- 8. The strong antibacterial activity of Manuka honey is due to the presence of the antibacterial substance methylglyoxal²³⁸.
- 9. Lysozyme ²¹⁹
- 10. MRJP1-containing glycoproteins⁸⁸

Summarising, following antibacterial factors are responsible for the antibacterial action

- Osmotic effect of sugars
- pH and honey acids
- Hydrogen peroxide
- Others: phenolics, carbohydrates, Maillard products, proteins, antibiotic-like peptides methylglyoxal, and other non-determined substances

Contrary to the non-peroxide activity, the peroxide one can be destroyed by heat, by light and by storage ⁷⁰ (Table 6). The antibacterial activity of light blossom honey was more influenced by these different factors that of the dark honeydew honey. Thus, for optimum antibacterial activity, honey should be stored in a cool, dark place and should be consumed when fresh.

Some of the antimicrobial activity originates from the bees (the peroxide producing enzymes, the honey acids, carbohydrates, defensin-1, antibiotic-like compounds) while some of it originate of it from the plants (methylglyoxal, polyphenols) while a third part might be created during honey storage (Maillard products).

Many of the honey antimicrobials are in fact produced by honey probiotic bacteria, present in present honey ²⁷⁴.

Influence honey processing

In two papers the influence of honey conditioning and storage on antibacterial activity was tested:

Table 5. Influence of heat, light and storage on the antibacterial activity of honey against Staph. aureus after 69,72

	Non-peroxi	de activity	Peroxide	activity
Storage: 15 months at rt	light	dark	light	dark
Blossom honey	76	86	19	48
Honeydew honey	78	80	63	70
Heat: 15 min 70°C				
Blossom honey	86		8	
Honeydew honey	94		78	

antibacterial activity in % of the untreated controls, rt – room temperature 20-25 °C

In a paper from India in 2016 the effect of filtration and processing (heating at 77 °C for 30 minutes) in 3 different honeys was tested in different bacterial strains. The MIC values increased from 6.25 % (unprocessed honey) to 25 % (filtered honey) and 50 % (processed honey) ³²⁵
Thus only fresh and unheated honey has optimum antibacterial activity. Early research showed that the peroxide activity is destroyed by heat and by storage in the light ^{121, 354, 355}. On the other hand it was shown that the non-peroxide activity is less susceptible to heat and light ^{69, 72, 155}. On the other hand, Mailard

that the non-peroxide activity is less susceptible to heat and light^{69, 72, 155}. On the other hand, Maillard products which are produced upon heating and storage of honey have also antibacterial activity^{83, 87}. The results are difficult to interpret as it is not clear which type of antibacterial activity has been tested in many studies. However, taken a whole there is an overall decrease of all activity upon storage, less if stored in the dark.

For optimum activity store unheated honey in a dark cool place.

Bactericidal or bacteriostatic?

In most of the reports on honey antibacterial action no distinction has been made between the two. Most experiments report on stop of bacterial growth after a certain time. The higher the concentration the longer is the period of growth inhibition. Complete inhibition of growth is important for controlling infections²⁵²

The bactericidal action of honey seems to be dependent on the time of honey action. The time for bactericidal action depends on the bacteria type and vary from several to 40 hours. The concentration of honey also plays a role. Honey concentrations varying from 5 to 50 % have been found to be bactericidal. Generally, the higher the concentration, the faster the bactericidal action can take place ²⁵².

Antiviral, fungicide, anti-parasite activity and neamaticidal activity

Antiviral activity: it was reported that honey has been shown to inhibit in vitro the *Rubella* virus ³⁶⁸, *Herpes* virus ^{26, 161}. *P. sativum, N. sativa, Z. multiflora and Z. mauritiana* honeys from Iran showed anti- HIV-1 activity as tested by PCR, due to methylglyoxal, ⁵⁶

High inhibitory activity against the influenza virus of various sources was reported for Manuka honey³⁵¹, due to methylglyoxal⁹⁵

Anti-parasite activity

It was reported that honey inhibited the growth of three species of the *Leishmania* parasite ³⁶⁹ Honey extract exhibited anthelmintic activity ²⁹⁴ Pakistan honey was found to exibit antiparasitic activity against the model nematode Caenorhabditis elegans ⁴⁷

Neamticidal activity of honey against the model nematode Caenorhabditis elegans is reported³⁰⁶

Honey has *fungicide* activity, but not many funghi species have been tested. It has antifungal activity against dermatophytes, that can cause human mycoses (Tinea). Such mycoses is a common disease in humans. Honey has been shown to have a fungicide activity against dermatopytes from the genera *Epidermophyton, Microsporum* and *Thrichophyton*, all species that can affect humans ²⁵⁴.

Recently honey samples from different floral sources were evaluated for their ability to inhibit the growth of 40 yeast strains (*Candida albicans*, *C. krusei*, *C. glabrata and Trichosoporon spp.*). Rhododendron and multifloral honeys have generally more inhibitory effect than eucalyptus and orange honeys $(P < 0.05)^{198}$. Different unifloral honey from Slovakia also showed antifungal activity against *Penicillium crustosum*, *P. expansum*, *P. griseofulvum*, *P. raistrickii and P. verrucosum*, mostly at concentration higher than $10\%^{183}$. Further studies are now required to demonstrate if this antifungal activity has any clinical application.

A mixture of honey and yoghurt was successfully tested to control vulvovvaginal candidasis of pregnant women²

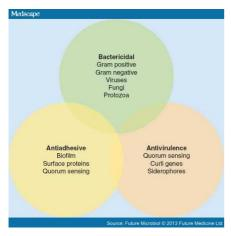
The fungicide effect of honey against *Candida albicans* is due to the effect of honey flavonoids ⁹⁰. On the other hand bacteria strain BH072 with a antifungal peptide was isolated in honey ³⁷⁰

Different Iranian honeys have antifungal activity Candida, Aspergillus Species and Trichophyton Rubrum¹⁸⁸

Invasive aspergillosis has become an increasing problem in immunocompromised patients in recent years. Due to increased antimicrobial resistance, natural agents with medicinal and immunomodulatory effects have gained more attention. Aspergilus infected mice fed with honey have a longer survival than controls²⁷¹

Why is honey so successful in antivirulence therapy?

The review of Maddocks and Jenkins 2013



A review of Maddocks and Jenkins ²²⁸ addresses this issue.:It is becoming increasingly apparent that honey impacts on the virulence of bacterial pathogens in addition to affecting cellular structure and metabolism. This is an attractive attribute for an antimicrobial, and studies investigating novel ways of treating bacterial infection are beginning to focus on antivirulence treatments rather than traditional bactericidal or bacteriostatic remedies. honey inhibits quorum sensing and virulence. Honey reduces the capacity of pathogenic microorganisms to obtain iron from their host is detrimental to both colonization and subsequent progression of infection. Moreover these mechanisms demonstrate that honey functions via two independent mechanisms, being both bactericidal and antivirulent making it an attractive antimicrobial whose multifaceted action is not likely to promote resistance. In summary:

the multiple effects of honey can be assigned to individual subgroups, but collectively exert a combined effect against numerous different types of microorganism (see figure above) Honey can be used together with antibiotics in a synergistice way in order to increase antibiotic action.

The review of Carter et al. 2016

This review is about Manuka honey ⁹² as the antimicrobial properties of this type of honey is most widely studied (see there all original references, here only the conclusions are given). In this review arguments for using honey as an antimicrobial action for wide use in hospitals are collected.

As there are equally potent antimicrobial honeys (see below antibacterial properties of monofloral honeys), probably the conclusions of this review which made mostly for manuka honey, are probably valid for all potent antimicrobial honeys.

Ultrastructural studies of bacterial cells and communities treated by honey

Honey can profoundly alter the size and shape of bacterial cells, although the extent of this varies in different bacterial species. S. aureus cultures treated with manuka honey had more cells with completed septa compared to those treated with artificial honey, suggesting cells entered but failed to complete the division stage of the cell cycle, although externally these cells appeared normal by scanning electron microscopy (SEM) More recently, phase-contrast imaging following treatment with a sub-lethal dose of manuka honey found cells of S. aureus and Bacillus subtilis were significantly smaller and were more likely to have condensed DNA than those growing without honey. It is difficult to directly compare these studies as they used different amounts of honey and treatment times, but overall the results suggest an uncoupling of growth and cell division, which is often seen in response to nutritional and environmental stresses.

Honey treatment has been reported to cause cultures of the Gram negative species E. coli and P. aeruginosa to have both abnormally shorter and longer cells. This apparent degeneration of the P. aeruginosa cell was supported by quantitative PCR analysis that showed a 10-fold down-regulation in honey-treated cells of oprF, which encodes an outer-membrane porin that is important for structural stability.

'Omics analyses assess the whole-cell response to inhibition by honey

The ability to assess whole cell outputs has revolutionized the study of drug-pathogen interactions and has particular value for complex natural products like honey where effects on multiple processes are likely. Microarray and proteomic studies of bacteria exposed to honey suggested an induction of stress-related processes and suppression of protein synthesis. While overall this is fairly typical of a response to inhibitory agents, honey produced a unique "signature" of differential expression that included many proteins with hypothetical or unknown functions, suggesting a novel mode of action. Specific genes or proteins found to be down-regulated in 'omics analyses of S. aureus and E. coli O157/H7 have functions relating to virulence, quorum sensing and biofilm formation, and in P. aeruginosa there was a down-regulation of proteins involved in flagellation. These phenotypes are critical for pathogens to establish and produce invasive infection and indicate that as well as inhibiting growth, honey can reduce the pathogenic potential of infecting bacteria.

Interactions between honey and conventional antibiotics

As well as use as a sole agent, there is scope for using honey to augment treatment with conventional antibiotics. This may have particular value when combined with systemic agents that can be delivered to a wound bed via blood circulation while honey is applied topically. Combined treatments can also lower the therapeutic dose of antimicrobial agents and prevent the development of resistance, and in some cases can result in drug synergy, where the combined activity is greater than the sum of the individual activities of each drug partner. Different studies show a successful synergetic action of manuka honey and different antibiotics.

Indirect antimicrobial action

Honey has **immuno-activating activity** and **prebiotic** activity (see below) and thus can act as an indirect activator of the organism defence system against microbes.

ANTIOXIDANT ACTION AND OTHER ACTIONS LINKED TO IT



In vitro measured antioxidant activity

The term "oxidative stress" describes the lack of equilibrium in the organism between the production of free radicals and the antioxidant protective activity. The protection against oxidation is thought to prevent some chronic diseases. The oxidative modification of the lipoproteins is considered to be an important factor for the pathogenesis of arteriosclerosis.

Honey has been found to contain significant antioxidant activity ^{1, 19, 31, 60, 68, 86, 109, 141, 146, 153, 153, 170, 269, 283} the antioxidants being glucose oxidase, catalase, ascorbic acid,

flavonoids, phenolic acids, carotenoid derivatives, organic acids, Maillard reaction products, amino acids, proteins. Recent results show that high-molecular-mass melanoidins found in honey are also potent antioxidants^{84, 85} These and other Maillard products seem to be the dominant antioxidants⁸⁷.

Different methods have been applied and also antioxidant activity units determined. The different methods for the determination of the antioxidant activity have been reviewed³⁴.

Honey seems to potentiate the antioxidant action of herbs, thus making it an ideal sweetener of herb infusions²⁸²

The impact of heat on the antioxidant capacity of clover and buckwheat honey during storage was analysed recently. Processing clover honey did not significantly impact antioxidant capacity. Storage during 6 months reduced the antioxidant capacity of honeys by about 30%, with no impact of storage temperature or container type detected at the end point of the storage period. Another work also reports a decrease of phenolic content and the antioxidant capacity of acacia honey after one year of storage of honey at room temperature³¹²

In another study both antioxidant activity and brown pigment formation increased with heat treatment and time ³⁴⁴. This can be explained by the formation of the antioxidants HMF and similar Maillard products.

On the other hand other works report no change of antioxidant capacity of processed and raw honeys after storage ³⁵⁰. In another work honey heating at high temperatures does not seem to influence the antioxidant activity of honey³¹¹

If honey is fermented to mead it loses some of its antioxidant activity, this loss is less pronounced in acacia and linden honey 115.

Summarising the results it seems that heating of honey at high temperatures does not seem to influence the antioxidant properties of honey, while storage can lead to both decrease and increase of acitivity. Further research is necessary to clarify the conflicting results.

Antioxidant effect in vivo

The antioxidant activity of honey was not influenced after digestion²⁷²

There is a significant correlation between the antioxidant activity, the phenolic content of honey and the inhibition of the in vitro lipoprotein oxidation of human serum. It was found that honey intake caused a higher antioxidative effect in blood than the intake of black tea, although its in vitro effect measured as ORAC activity was five times smaller than that of black tea

Generally, the darker the honey, the higher its phenolic content and its antioxidant power. $^{63, 136, 153, 236, 289, 309, 348}$. Further, in a lipid peroxidation model system buckwheat honey showed a similar antioxidant activity as 1 mM α -tocopherol 269 . Also, the influences of honey ingestion on the antioxidative capacity of plasma was also tested $^{23, 314}$. In the first study the trial persons were given maize syrup or buckwheat honeys with a different antioxidant capacity in a dose of 1.5 g/kg body weight. In comparison to the sugar control honey caused an increase of both the antioxidant and the reducing serum capacity 314 . In the second study humans received a diet supplemented with a daily honey consumption of 1.2 g/kg body weight. Honey increased the body antioxidant agents: blood vitamin C concentration by 47%, β -carotene by 3%, uric acid by 12%, and glutathione reductase by 7% 23 . It should be borne in mind that the antioxidant activity depends on the botanical origin of honey and has remarkable variations in honey from different sources $^{19, 53, 146, 153, 206, 348}$.

The antioxidant activity of honey is probably the reason of the protective effect of honey against damage and oxidative stress induced by CS in rat testis²⁴⁸

Manuka honey protects middle-aged rats from oxidative damage. Ingested honey resulted in different antioxidant effects: the level of DNA damage was reduced, as well as the malondialdehyde level and the glutathione peroxidase activity in the liver of both the young and middle-aged groups. The glutathione peroxidase activity was increased in the erythrocytes and the catalase activity was reduced in the liver and erythrocytes of both young and middle-aged rats given supplementation¹⁸²

Links to other diseases

In a review by Erejuwa et al. the antioxidant properties of honey are reviewed and honey is praised as a "novel antioxidant". This review presents findings that indicate honey may ameliorate oxidative stress in the gastrointestinal tract (GIT), liver, pancreas, kidney, reproductive organs and plasma/serum. Besides, the review highlights data that demonstrate the synergistic antioxidant effect of honey and antidiabetic drugs in the pancreas, kidney and serum of diabetic rats. This is strengthened by the finding that honey potentiates the antioxidant effects of herbs²⁸² These data suggest that honey, administered alone or in combination with conventional therapy, might be a novel antioxidant in the management of chronic diseases commonly associated with oxidative stress. In view of the fact that the majority of these data emanate from animal studies, there is an urgent need to investigate this antioxidant effect of honey in human subjects with chronic or degenerative diseases. The authors go on to suggest that honey might be the better antioxidant than accepted antioxidants such as vitamin C and E, as the latter act also as oxidants ¹³⁴

Hepatoprotective effects

Generally, antioxidant and hepatoprotective properties correlate well with each other, as decreasing harmful radicals will protect the liver from them.

The amelioration of oxidative stress, as a result of honey administration, was accompanied by significant reductions in the size of enlarged hepatocytes and edema, restoration of bile canal iculidilatation and reduced number of apoptotic cells¹⁹⁴. Similar hepatoprotective effect of honey was also reported in rats with obstruction of the common bile duct¹³⁵.

In rats with N-ethylmaleimide (NEM)-induced liver injury, honey supplementation significantly restored the levels of hepatic glutathione, ameliorated the (NEM)-induced congestion and mononuclear cell infiltration in the liver ¹⁹⁹. These findings, generally, suggest that amelioration of oxidative stress in the liver may contribute to the hepatoprotective effect of honey.

Honey is an effective hepatoprotective agent against paracetamol-induced liver damage in rats 149

Honey significantly improved the high-fat-diet-induced hepatic injury, steatosis, fibrosis, oxidative stress, and inflammation in rats. Honey also inhibited the overexpression of TXNIP and the activation of NLRP3 inflammasome. These effects were replicated in BRL-3A cell line which showed that the down-regulation of TXNIP or inhibition of NLRP3 contributed to the suppression of NLRP3 inflammasome activation, inflammation, and re-balanced lipid metabolism³⁶²

Anti-inflammatory effects

Inflammation in the body is often caused by free radicals. Thus antioxidant and anti-inflammatory effects of honey are probably linked to each other. Indeed, the antioxidant action of honey is well documented (see above).

Radioprotective effects

Gelam honey from Malaysia modulates the expression of antioxidant enzymes at gene and protein levels in irradiated HDFs indicating its potential as a radioprotectant agent¹² Tualang honey protects keratinocytes from ultraviolet radiation-induced inflammation and DNA damage¹¹

Honey, oxidative stress, hypertension and diabetes

Oxidative stress is implicated in the pathogenesis and/or complications of hypertension and/or diabetes mellitus. A combination of these disorders increases the risk of developing cardiovascular events. This study investigated the effects of streptozotocin (60 mg/kg; ip)-induced diabetes on blood pressure, oxidative stress and effects of honey on these parameters in the kidneys of streptozotocin-induced diabetic Wistar-Kyoto (WKY) and spontaneously hypertensive rats (SHR). Diabetic WKY and SHR were randomized into four groups and received distilled water (0.5 mL) and tualang honey (1.0 g/kg) orally once daily for three weeks. Control SHR had reduced malondialdehyde (MDA) and increased systolic blood pressure (SBP), catalase (CAT) activity, and total antioxidant status (TAS). SBP, activities of glutathione peroxidase (GPx) and glutathione reductase (GR) were elevated while TAS was reduced in diabetic WKY. In contrast, SBP, TAS, activities of GPx and GR were reduced in diabetic SHR. Antioxidant (tualang honey) treatment further reduced SBP in diabetic SHR but not in diabetic WKY. It also increased TAS, GSH, reduced glutathione (GSH)/oxidized glutathione (GSSG) ratio, activities of GPx and GR in diabetic SHR. These data suggest that differences in types, severity, and complications of diseases as well as strains may influence responses to blood pressure and oxidative stress¹³²

Antioxidant scavenging activity is linked to the prevention of many chronic and age dependent pathological conditions like cancer, diabetes, atherosclerosis, cataract and others chronic pathological conditions ^{38, 134}.

ANTI-INFLAMMATORY EFFECTS



Anti-inflammatory effects of honey in humans were studied by Al Waili and Boni 28 after ingestion of 70 g honey. The mean plasma concentration of thromboxane B(2) was reduced by 7%, 34%, and 35%, that of PGE(2) by 14%, 10%, and 19% at 1, 2, and 3 hours, respectively, after honey ingestion. The level of PGF(2 α) was decreased by 31% at 2 hours and by 14% at 3 hours after honey ingestion. At day 15, plasma concentrations of thromboxane B(2), PGE(2) and PGF(2 α) were decreased by 48%, 63% and 50%, respectively.

Ingestion of honey had a positive effect in an experimental model of inflammatory bowel disease in rats ⁶⁶. Honey administration is as effective as prednisolone treatment in an inflammatory model of colitis. The

postulated mechanism of action is by preventing the formation of free radicals released from the inflamed tissues. The reduction of inflammation could be due to the antibacterial effect of honey or to a direct antiinflammatory effect. A support of the latter hypothesis was shown in animal studies, where antiinflammatory effects of honey were observed in wounds with no bacterial infection ²⁹². Experiments with honey to reduce artificial inflammation of rabbits point out that the antifinlammatory effect might be due to improved blood parameters such as reduced infiltration of neutrophils and decreased myeloperoxidase activity¹⁸⁷.

New Zealand rewarewa, manuka and kanuka honey samples exhibited potent, dose-dependent reduction of human neutrophil superoxide production in vitro. This inhibitory activity did not correlate with levels of known phenolic-based free radical scavengers. Furthermore, the active honeys did not scavenge superoxide generated in a cell-free xanthine/xanthine oxidase assay. In C57BL/6J mice, topical application of manuka and rewarewa honey samples with the highest in vitro activity suppressed arachidonic acid-induced ear oedema, and rewarewa honey suppressed both oedema and leukocyte (monocyte and neutrophil) infiltration. Together, these findings demonstrate that some indigenous NZ honeys exhibit clinically relevant anti-inflammatory activity²²⁰

Gelam honey from Malaysia attenuates Carrageenan-induced rat paw inflammation via NF-kappa B pathway¹⁶⁸, attenuates the oxidative stress-induced inflammatory pathways in pancreatic hamster cellsan³⁰⁵ and ovalbumin-induced airway inflammation in a mice model of allergic asthma³¹⁷.

Honey flavonoids significantly inhibited the release of pro-inflammatory cytokines such as TNF-alpha and IL-1 beta. The expressions of iNOS and the production of reactive oxygen intermediates (ROS) were also significantly inhibited. Accordingly, the present study demonstrates that HFE is a potent inhibitor of microglial activation and thus a potential preventive therapeutic agent for neurodegenerative diseases involving neuroinflammation⁹¹

Ingestion of honey by rats showed that honey has analgesic and anti-inflammatory effects by the involvement of autonomic receptors ²⁸⁰

Analgesic action

Pain soothing action can come into being by direct anti-inflammatory action and by action on the brain. The analgesic action of honey has been shown to be due to the anti-inflammatory action (see above) but also to a action on the brain via the opioid system, due possibly to honey flavonoids³⁶⁷

Inflammation in specific parts of the human body is thought to be a major cause of many chronic diseases, especially cardiovascular diseases ³⁵⁹. Thus, the positive effect of honey on cardiovascular health can be explained by the ant-inflammatory activity of honey.

ANTIMUTAGENIC AND ANTITUMOR EFFECTS



Antimutagenic effects

Mutagenic substances act directly or indirectly by promoting mutations of genetic structure. During the roasting and frying of food heterocyclic amines are built, e.g. Trpp-1 (3-Amino-1,4-dimethyl-5H-pyridol [4,3-b] indole). The antimutagenic activity of honeys from seven different floral sources (acacia, buckwheat, fireweed, soybean, tupelo and Christmas berry) against Trp-p-1 was tested via the Ames assay and compared to that of a sugar analogue and to individually tested simple sugars. All honeys exhibited significant inhibition of Trp-p-1 mutagenicity. Glucose and fructose were found to be similar antimutagenic as honey and were more antimutagenic than maltose and sucrose ³⁴⁹.

Stingless bee honeys from west Amazonian Ecuador showed anti-mutagenic activity assayed with Saccharomyces cerevisiae D7 strain, inhibiting back mutation over the entire tested concentration range 158

Antitumor effects

A 2012 review summarises the anticancerogenic properties of a number of honey flavonoids⁶

The anticancerogenic effects of honey have been recently reviewed^{14, 131, 275}. These effects of honey have been thoroughly investigated in certain cancers such as breast, liver and colorectal cancer cell lines. In contrast, limited but promising data are available for other forms of cancers including prostate, bladder, endometrial, kidney, skin, cervical, oral and bone cancer cells.

Breast cancer

Breast cancer is the most frequent cause of death in women. Anticancer activity is targeted to regulate the estrogen signal pathway.

Tsiapara et al. investigated the influence of Greek honey extracts (thyme, pine and fir honey) on the oestrogenic activity and cell viability of breast MCF-7 cancer cells. The authors found that the honey samples exhibited a biphasic activity in MCF-7 cells depending on the concentration—an antiestrogenic effect at low concentrations and an estrogenic effect at high concentrations. In the presence of estradiol, thyme and pine honey extractswere found to antagonize estrogen activity, while fir honey extract enhanced estrogen activity in MCF-7 cells. The study also reported variations on the effects of the three honey extracts on cell viability. While the study found no effect of thyme and pine honey on MCF-7 cells, fir honey enhanced the viability of MCF-7 cells. These dual effects of honey extracts are mostly likely due to their high contents of phenolic compounds such as kaempferol and quercetin. The authors concluded that modulation of oestrogen activity was linked to the rich phenolic content of Greek honeys and suggested that a thyme honey-enriched diet may prevent cancer related processes in breast, cancer ³⁴³.

Tualang and Manuka honeys also exert an antitumor activity against breast cancer lines 142, 143, 184

Several studies have also confirmed the antimetastic, antiproliferative and anticancer effects of honey on breast tumor or cancer in rodents $^{178,\ 277}$, 278

The above cited studies suggest that honey exhibits anticancer effect as evident by its antiestrogen activity and potential in inducing mitochondrial membrane depolarization and apoptosis in breast cancer cells.

Colorectal cancer

This is the third commonest cancer in the world and also second or third leading cause of cancer death. In different studies the anti-liver cancer studies in cell studies and mice models²⁷⁶, ²⁷⁸, ¹⁷⁶, ¹⁷⁷, ³⁵², ¹⁴³

Details of some of the cited studies:

The antimetastatic effect of honey and its possible mode of antitumor action was studied by applying honey in spontaneous mammary carcinoma, in methylcholanthrene-induced fibrosarcoma of CBA mouse and in anaplastic colon adenocarcinoma of Y59 rats ²⁷⁶. A statistically significant antimetastatic effect was achieved by oral application of honey. These findings indicate that honey activates the immune system and honey ingestion may be advantageous with respect to cancer and metastasis prevention. In addition, the authors postulate that honey given orally before tumour cell inoculation may have an impact on tumour spreading.

In another work of the same group the effect of honey on tumour growth, metastasising activity and induction of apoptosis and necrosis in murine tumour models (mammary and colon carcinoma) was investigated. A pronounced antimetastatic effect was observed when honey was applied before tumour-cell inoculation (peroral 2 g kg^{-1} for mice or 1 g kg^{-1} for rats, once a day for 10 consecutive days) 278 .

The anti-proliferative effect of honey in colon cancer cells was explained by its antioxidant and anti-inflammatory properties ¹⁷⁶.

Honey exerted antiproliferative potential against the HCT-15 and HT-29 colon cancer cells as assessed by 3-(4, 5-dimethylthiazol-2-yl)-2, 5-diphenyl tetrazolium bromide (MTT) assay. Flow cytometric analysis showed the increasing accumulation of hypodiploid nuclei in the sub-G(1) phase of cell cycle indicating apoptosis. Honey transduced the apoptotic signal via initial depletion of intracellular non protein thiols, consequently reducing the mitochondrial membrane potential (MMP) and increasing the reactive oxygen species (ROS) generation. An increasing earlier lipid layer break was observed in the treated cells compared to the control. Honey induced apoptosis was accompanied by up-regulating the p53 and modulating the expression of pro and anti-apoptotic proteins. Further apoptosis induction was substantiated using DNA fragmentation assay and YO-PRO-1 staining. Results showed honey as a plausible candidate for induction

of apoptosis through ROS and mitochondria-dependent mechanisms in colon cancer cells. This will promote honey as a potential chemotherapeutic agent against colon cancer 177.

Gelam and Nenas monofloral honeys inhibit proliferation of HT 29 colon cancer cells by inducing DNA damage and apoptosis³⁵²

Manuka honey has antiproliferative activity of manuka honey on three different cancer cell lines, murine melanoma (B16.F1) and colorectal carcinoma (CT26) as well as human breast cancer (MCF-7) cells in vitro¹⁴³

Liver cancer

In different studies the anti-liver cancer studies in cell studies and mice models has been demonstrated^{48, 129, 159, 162, 181}

Other cancers

Honey ingestion by rats induced antitumor and pronounced antimetastatic effects. The experimental evaluation of antitumor properties of honey was carried out using five strains of rat and mice tumors. Honey potentiated the antitumor activity of 5-fluorouracil and cyclophosphamide 156

In another study the antitumour effect of bee honey against **bladder cancer** was examined in vitro and in vivo in mice ³²⁹. According to these results honey is an effective agent for inhibiting in vitro the growth of different bladder cancer cell lines (T24, RT4, 253J and MBT-2). It is also effective when administered intralesionally or orally in the MBT-2 bladder cancer implantation mice models.

3 Spanish honeys induced apoptosis in a concentration and time dependent-manner, in addition, honeys with the higher phenolic content, heather and polyfloral, were the most effective to induce apoptosis in HL-60 cells. However, honeys did not generate reactive oxygen species (ROS) and N-acetyl-L-cysteine (NAC) could not block honeys-induced apoptosis in HL-60 cells, a human peripheral **blood promyelocytic leukemia** cell line. These data support that honeys induced apoptosis in HL-60 cells through a ROS-independent cell death pathway, indicating that the antiproliferative and apoptotic effects of honey varied according to the floral origin and the phenolic content²⁶⁰

Tsiapara et al. investigated the influence of Greek honey extracts (thyme, pine and fir honey) on the oestrogenic activity and cell viability of breast (MCF-7), **endometrial** (Ishikawa) and **prostate** (PC-3) cancer cells. Thyme honey reduced the viability of Ishikawa and PC-3 cells, whereas fir honey stimulated the viability of MCF-7 cells. The authors concluded that modulation of oestrogen activity was linked to the rich phenolic content of Greek honeys ³⁴³, especially to the action of protocatechuic and p-hydroxybenzoic acids³²⁶

The antiproliferative activity, apoptosis, and the antitumor effects of honey on **human renal cancer** cell lines (ACHN) were studied. Honey decreased the cell viability in the malignant cells in a concentration-and time-dependent manner. Honey induced apoptosis of the ACHN cells in a concentration-dependent manner. It is concluded that honey may cause cell death in the ACHN cells by inducing apoptosis ³⁰⁸

HMF, a compound found in heated honey has been found to possess antitumor properties²⁴⁷. Thus, overheated honeys could potentially compensate the loss of quality by winning anti-cancer properties.

Jungle honey, collected from tree blossom by wild honeybees that live in the tropical forest of Nigeria) enhanced immune functions and antitumour activity in mice¹⁴⁸.

Tualang honey from Malaysia has: antiproliferative activity on OSCC and HOS cell lines, exerting early apoptosis effects¹⁵¹ and antitumor effects in experimental breast cancer in rats¹⁸⁴. This honey induces apoptosis and disrupts the mitochondrial membrane potential of human **breast** and **cervical cancer cell lines** (uterine cancer)¹⁴² and inhibits also primary human keloid fibroblasts³³⁰

Polish honey exhibited **anti-brain tumor activity**, measured by the inhibition of glioblastoma multiforme $U87MG^{261}$

Manuka honey has antiproliferative activity of manuka honey on three different cancer cell lines, **murine melanoma** (B16.F1) and colorectal carcinoma (CT26) as well as human breast cancer (MCF-7) cells in vitro¹⁴³

Honey inhibits mouth cancer cells (oral squamous cell carcinoma) and bone cancer cells 151

Mechanism of action

Two recent rewiews ^{14, 131} discuss the possible mechanisms of action in detail. Summarising, following effects lead to the anticancer activity of honey: These include, but are not limited to: cell cycle arrest (antiproliferation), activation of mitochondrial pathway, induction of mitochondrial outer membrane permeabilization, induction of apoptosis, inhibition of Tumor Necrosis Factor (TNF), modulation of oxidative stress, anti-inflammatory action, immuno-modulation, modulation of insulin signaling and inhibition of angiogenesis, anti-mutagenic effects.

IMMUNOMODULATING, IMMUNOACTIVATING, IMMUNOSUPPRESSIVE PROPERTIES

Immunomodulating properties

Immunomodulation is the adaptive response of the response of the immune system to a stimulus and can be both a immunosuppressive and immunoactiveting response.

Honey is an immunomodulator. The immunomodulating responses of honey in relation to its application in skin disorders is reviewed in 2016²⁴¹. Honey has also immunomodulating properties in wound healing, where it can both activate and inhibit immune response by triggering the production of cytokinines. The immunomodulatory activity of honey is highly complex because of the involvement of multiple quantitatively variable compounds among honeys of different origins. The identification of these individual compounds and their contributions to wound healing is crucial for a better understanding of the mechanisms behind honey-mediated healing of chronic wounds²³²

Immuno-activating properties

The effect of honey on the antibody production against thymus-dependent antigen sheep red blood cells and thymus-independent antigen (*Escherichia coli*) in mice was studied ²⁹. According to this study oral honey stimulates antibody production during primary and secondary immune responses against thymus-dependent and thymus-independent antigens.

It has been reported that honey stimulates T-lymphocytes in cell culture to multiply, and activates neutrophils 7

In a study with humans receiving a diet supplemented with a daily honey consumption for two weeks of 1.2 g/kg body weight ingestion of honey following effects were observed: Increase of serum iron by 20% and decrease of plasma ferritin by 11%, an 50 % increase of monocytes and slight increases of lymphocyte and eosinophil percentages, reduction in serum of immunoglobulin E (34%) aspartate transaminase (22%) and alanine transaminase (18%), lactic acid dehydrogenase (41%), fasting sugar (5%) and creatine kinase and finally an increase in blood of copper (33%) and slight elevations of zinc and magnesium, hemoglobin and packed cell volume ²³

Honey increase proliferation of B- and T-lymphocytes and neutrophils in vitro⁷.

Nigerose, another sugar, present in honey ^{117, 323}, has immunoprotective activity ²⁶⁸.

In another study with rats, feeding of honey caused an increase of lymphocytes in comparison with the sucrose fed controls⁹⁷.

Apalbumine 1, the dominant royal jelly in honey with immunostimulating properties, is present in honey⁶⁵

Immuno-supressive propeties

In animal experiments honey showed an immunosuppressive activity ¹¹⁹. In experiments with isolated leukocytes honey inhibited phagocytic myeloperoxidase activity ²⁴⁶.

These findings is in line with the common belief that ingestion of honey can relieve pollen hypersensitivity. Immuno suppression plays also a positive role in autoimmune diseases.

Honey can cause both an enhancement and a supression of the immune response. The immunoactivating effects are important in wound healing. These effects are in line with the common belief that honey improves human reaction to viral infections. Honey may be also trigger immunoactivating activity by its stimulatory effects on lymphocytes and also by its probiotic effects (see above).

On the other hand the immunosuppressive activity of honey is probably due to to anti-inflammatory effect. These effects are in line with the belief that honey ingestion will decrease allergic reactions like hay fever.

CARDIOVASCULAR HEALTH

Feeding of honey or sugar to Wistar rats resulted both in increase of weight in comparison to controls. Sucrose fed fat cells were significantly larger than the honey fed ones. Compared to the controls (no sugars) sucrose feeding increased blood pressure, but not the honey fed rats³⁰¹.

Ahmad et al. tested the effect of honey on bovine thrombin -induced oxidative burst in human blood phagocytes. Honey treatment of phagocytes activated by bovine thrombin showed effective suppression of oxidative respiratory burst. It can be assumed that this suppressive activity of honey could be beneficial in the interruption of the pathological progress of cardiovascular disease and may play a cardioprotective role 10

Ingestion of honey by healthy humans has an effect on blood homostasis by inhibiting platelet aggregation. The anticoagulant effect of could be due to several subsnances present in honey: hydrogen peroxide, a platelet aggregation inhibitor, to honey flavonoids or sugars¹³ or to by the influence on platelet function caused by honey induced LDL oxidation¹⁶³.


Greek honey exerts strong antioxidant activity on both human LDL, in accordance to previous studies with honeys of other origins, and on serum total lipoprotein oxidation in vitro. The exact quantity of honey which can be consumed daily for major antioxidant protection, needs to be estimated²³⁴.

In experemints with rats Tualang honey confers cardioprotective effects on ISO-induced oxidative stress by contributing to endogenous antioxidant enzyme activity via inhibition of lipid peroxidation ¹⁹².

Compared with fructose-fed rats, honey-fed rats had a higher plasma α -tocopherol level, and an α -tocopherol/triacylglycerol ratio, as well as a lower plasma nitrate levels and susceptibility of the heart to lipid peroxidation ⁸⁹

Honey ingestion improves experimental heart weaknesses as extrasystoles, arrhythmia and tachicardia of rats²⁹⁶

DIGESTION, PREBIOTIC AND PROBIOTIC EFFECTS



Effects on digestion

Consumption of manuka honey only mildly affects substrate metabolism of the gut microbiota of mice³⁰³

Natural honey diminished the starch digestibility <u>in vitro</u> compared to simulated honey (0% phenolics), an effect due to honey phenolics ²⁸¹.

In the case of irritable bowel syndrome (IBS) high fructose foods, and also honey, are generally not recommended^{116, 267}. However it should be researched if honeys rich in glucose might be used by IBS patients.

Prebiotic effects

Important honey effects on human digestion have been linked to honey oligosaccharides. These honey constituents has a prebiotic effect, similar to that of fructooligosaccharides ^{310, 365}. The oligosaccharide panose was the most active oligosaccharide. These compounds exert the prebiotic effect in a synergistic mode of action, rather to one of individual components, leading to an increase of bifidobacteria and lactobacilli ³⁴⁵. According to an in vitro study on five bifidobacteria strains honey has a growth promoting effect similar to that of fructose and glucose oligosaccharides ¹⁸⁵. Unifloral honeys of sour-wood, alfalfa and sage origin honey stimulated also the growth of five human intestinal bifidobacteria ³²². In another study honey increases both in vivo (small and large intestines of rats) and in vitro the building of *Lactobacillus acidophilus* and *Lactobacillus plantarum*, while sucrose failed to produce any effect ³¹⁶.

Honey showed prebiotic activity towards 3 Lactobacillus species isolated from human faeces³³⁵

It is not clear whether all types of honey exibit prebiotic effects and whether some honeys have a stronger prebiotic effect. Sour-wood, alfalfa and sage ¹⁸⁵ and also clover honey ¹⁸⁵ have been shown to have prebiotic activity.

The prebiotic activity of chestnut honey was found to be higher than that of acacia honey²²⁵.

Oligosaccharides from honeydew honey have prebiotic activity³¹⁰. Theoretically honeydew honeys, containing more oligosaccharides should have a stronger prebiotic activity than blossom honeys. There is need of more research on prebiotic activity of unifloral honeys.

When added to yoghurt honey improves the viability of probiotic *Bifidus*³⁹ and *Lactobacillus* bacteria⁵¹

Honey was successfully used to improve the probiotic properties of the Indian yoghurt product lassi³¹⁸

However the influence of the oligosaccharide content is questioned. Sage, alfalfa and sourwood honey, which vary in their oligosaccharide contents, were compared with sucrose, high fructose corn syrup and inulin in their ability to support growth, activity and viability of lactic acid bacteria and bifidobacteria typically used in yoghurt manufacturing. Growth and the end products of fermentation (lactic and acetic acids) were determined. Growth and acid production by organisms studied in the presence of different sweeteners were dependent on the specific organism investigated; however, it was not influenced by sweetener type, oligosaccharide content or the floral source of the honeys. All the sweeteners studied supported the growth, activity and viability of the organisms studied²⁹¹

Lactic acid bacteria (LAB) isolated from honey can restore commensal microbiomes and prevent infections, it does not have a detrimental effect when applied in a single dose on humans²³⁷

Probiotic effects

It has been shown in study by a Swedish research group that fresh honey has probiotic *Bifidus* and *Lactobacilus* bacteria. However these bacteria are viable only in fresh honey, about 2-3 months old ²⁷³

In a 2014 study this research was continued. A unique lactic acid bacterial (LAB) microbiota was discovered which is in symbiosis with honeybees and present in large amounts in fresh honey across the world. The LAB symbionts are the source to the unknown factors contributing to many of honey's properties. The LAB was very active against severe wound pathogens such as methicillin-resistant Staphylococcus aureus (MRSA), Pseudomonas aeruginosa and vancomycin-resistant Enterococcus (VRE) among others. The mechanisms of action are partly shown by elucidating the production of active compounds such as proteins, fatty acids, anaesthetics, organic acids, volatiles and hydrogen peroxide. This and other symbionts produce a myriad of active compounds that remain in variable amounts in mature honey²⁷⁴

Gluconobacter oxydans isolated from Indian honey was found to possess probiotic properties with siderophorogenic potential⁵⁵.

HONEY AND THE BRAIN

The neurological effects of honey have been recently reviewed²⁹⁵: According to the original references cited in the review honey has following effects:

- 1. The normal diet of two-month-old rats was supplemented with honey, and their brain function was assessed over a one-year period. Honey-fed rats showed significantly less anxiety and better spatial memory throughout all stages compared with the control group of rats. More importantly, the spatial memory of honey-fed rats, as assessed by object recognition tasks, was significantly greater during later month
- 2. Honey decreased the number of degenerated neuronal cells in the hippocampal CA1 region, a region that is known to be highly susceptible to oxidative insult.
- 3. Rats were fed with different concentrations of honey (10, 20 and 40%) at a dose of 0.5 mL/100 g. Significant dose-dependent increases in exploratory activities in a hole board test and in locomotor, rearing and grooming activities in an open-field test were found in the honey-fed test groups rats compared with the control group rats. These findings indicate that the consumption of honey mitigates anxiety and exerts an excitatory effect on the central nervous system, especially at the highest nonsedative dose.

4. Glial cells may also respond to honey therapy because honey shows a neuroprotective effect in the cerebral focal-induced ischemia model in rats

Honey ingestion improves anxiety and the spatial memory of $rats^{98}$ and also improves memory performance and hippocampal morphology in stressed ovariectomized $rats^{22}$ or rats exposed to noise stress ⁴⁹. It also caused an anti-depressant effect as shown by the inhibition of MAO³⁶⁴.

Tualang honey ingested by stressed ovariectomised (OVX) rats by hypothalamic-pituitary-adrenal axis enhanced the brain-derived neurotrophic factor BDNF concentration²¹ This honey type also enhanced hippocampal pyramidal count and spatial memory performance of adult male rats¹⁸⁶. It also improved spatial learning and memory performance during cerebral hypoperfusion-induced neurodegeneration³¹³

Research with different Nigerian honeys was carried out. The results showed that honey significantly (p < 0.05) decreased locomotion and rearing behaviors in NIB and amphetamine-induced locomotor activity when compared to the control group. Exploratory behavior was significantly increased in both holeboard and elevated plus maze but had no significant effect on spatial working memory. Honey sample from Umudike has significant hypnotic and anticonvulsant effects. The antinociceptive models (hot plate and tail flick tests) showed that the honey samples significantly increased the pain reaction time and naloxone blocked these central antinociceptive effects. The force swimming test showed that only the Idanre (ID) honey sample had antidepressant effect. In conclusion, some of these honey samples have central inhibitory property, anxiolytic, antinociceptive, anticonvulsant and antidepressant effects, thus may be used as nutraceutic. It can also be inferred that some of these effects are probably mediated through dopaminergic and opioidergic systems¹⁵.

Other effects

Antinociceptive activity

The antinociceptive (pain-soothing) is thought to be triggered by quinoline alkaloids. These quinoline alkaloids are present in exceptionally high concentration in chestnut honey, while they were present in much lesser quantitities in honeydew, acacia, thyme, lavender, dandelion, sulla, thymus, sunflower and linden honeys^{59, 61}.

Antiacetylcholinesterase activity

Antiacetylcholinesterase activity is thought to be linked with the prevention of neurodegenerative diseases such as Alzheimer. Several Brazilian honeys have significant antiacetylcholinesterase activity, which depended on the floral source²²²

Honey improving renal function

Experiments with rats showed that honey ingestion improves their renal function¹⁸

Honey for good fertility

Tualang honey from Malaysia was found to have a beneficial effect on menopausal rats by preventing uterine atrophy, increased bonde density and suppression of increase of body weight³⁶⁶ and ameliorates restraint stress-induced impaired pregnancy outcomes in female rats¹⁶⁰

Malaysan honey had a positive effect of testicular function in rats²³¹. A study with Palestine honey showed an increased spermatogenesis in rats³.

Against osteoporosis

Honey improves on the short term Ca absorption in rat bones in a positive dose response fashion, but this effect disappears on the long term⁴³. It was shown in a review article that Tualang honey can be used as an alternative treatment of postmenopausal osteoporosis of women¹²⁸

Against radiation-induced inflammation

Tualang honey protects keratinocytes from ultraviolet radiation-induced inflammation and DNA Damage 11

Honey as a protective factor against chronic diseases

The information compiled above shows numerous biological and functional effects of honey. Honey influences significantly the major factors contributing to chronic diseases in humans: inhibition of tissue oxidation and formation of damaging radicals, positive influence on heart disease risk factors, anticancerogenic properties, antibacterial activity, overweight

Biological effect	Protection of chronic diseases
Antioxidative effects	All chronic diseases
Antiinflammatory effect	All chronic diseases
Anticancerogenic, antimutagenic properties	Cancer
Antimicrobial effects	Microbial infections, gut diseases
Antimicrobial effects, prebiotic effects	Gut diseases
Hepatoprotective effects	Liver diseases
Immunomodulating effects	Microbial infections, diseases of the immune system
Appetite diminisher	Obesity
Calory donator	Energy supply to fight chronic diseases
Neuroprotective, memory enhancing	Chronic brain diseases

NUTRITIONAL AND FUNCTIONAL PROPERTIES OF UNIFLORAL HONEYS



Due to different proportions of the possible sources, nectar and/or honeydew coming from a great variety of plants, no honey is completely the same as another one. This variability could be a handicap, given the market requirement for a consistent product, but when properly managed, it also could represent an opportunity for enhancing honey by offering to the consumer a number of typical products with special characteristics, according to the particular botanical origin.

Indeed, unifloral honeys are regarded as a more valuable class of honey, and botanical denominations are widely employed on the European market, often achieving higher prices than honey blends. Unifloral honeys have higher prices than blend honeys. In countries like France, Italy and Spain 30 to 50 % of the marketed honey is unifloral. In non-European countries, with the exception of the Manuka New Zealand honey, unifloral honeys have a smaller importance. Information on European unifloral honeys is compiled in the special Apidologie Issue 35 from 2004. In Europe there are more than 100 plant species that can give origin to unifloral honey, most of them having only a local importance ²⁸⁵.

While the characterisation of microscopical, physical and physical properties of unifloral honeys is well advanced, the nutritional and health enhancing properties of unifloral honeys is quite a new field of research. The composition of honey depends on its botanical origin, regarding the main nutrients, the carbohydrates, and also the minor ones Persano and Piro²⁸⁶.

Glycemic Index and fructose

The variation of the Glycemic Index (GI) varies according to the botanical origin of honey is described earlier in this chapter.

Vitamins

Table 7: Average concentration of water-soluble vitamins in Sardinian monofloral honeys mg/kg +/-SD, after 101

	\mathbf{B}_2	\mathbf{B}_3	\mathbf{B}_5	\mathbf{B}_{9}	C	Sum
Eucalyptus (n = 5)	<1.458	<2.262	<3.686	5.6 ± 0.4	3.2 ± 0.7	<16.2
Sulla $(n = 3)$	< 0.417	5 ± 1	$5.2\ \pm0.7$	< 0.383	$1.3\ \pm0.8$	<12
Citrus $(n = 3)$	$2.2\ \pm0.2$	26 ± 2	< 5.613	< 0.383	2 ± 2	<36
Asphodel $(n = 3)$	3.7 ± 0.3	5.8 ± 0.1	16 ± 6	<1.1	2 ± 2	<28
Acacia (n = 2)	< 0.25	5 ± 1	<1.75	< 0.325	$1.2\ \pm0.2$	<8.5
Lavender $(n = 2)$	4 ± 1	<3.125	< 0.58	<1.575	$2.2\ \pm0.4$	<11.5
Thistle $(n = 3)$	<4.16	8.6 ± 0.8	<1.75	<1.447	$2.3\ \pm0.3$	<18.3
Strawberry-tree $(n = 3)$	< 0.87	<4.633	<10.11	< 0.39	4 ± 1	<20
Heather $(n = 1)$	< 0.25	5.92 ± 0.01	< 0.58	< 0.50	$2.7\ \pm0.9$	<10.0
Rosemary $(n = 1)$	< 0.25	< 0.75	< 0.58	$1.7\ \pm0.2$	$1.5\ \pm0.2$	<4.8
Linden (n = 1)	< 0.25	7.0 ± 0.3	< 0.58	1.28 ± 0.05	< 0.10	<9.2
Multifloral $(n = 1)$	$1.1\ \pm0.5$	8 ± 1	< 0.58	1.8 ± 0.3	< 0.10	<11.6

Antioxidant properties

The antioxidant activity of honey has been reviewed above. The antioxidant properties of honey depend on the botanical origin of honey, the darker the honey the higher its antioxidative power ^{1, 1, 36, 63, 94, 144, 146, 153, 197, 206, 207, 207, 236, 258, 284, 287-289, 302, 348}. Exceptions are some relatively lighter honeys like arbutus honey from southern Europe, ³⁶ sourwood honey from Malaysia ²⁵⁸, ferula honey from Sicily ⁴⁶ and willow herb from Finland ¹⁶⁹

Following dark honey types have especially high antioxidant power:

- Buckwheat (Fagopyrum sp.)
- Black cumin (Carum bulbocastanum)
- Chinese milk vetch (Astragalus adsurgens)
- Gelam (Malaleuca cajuputi powell)
- Heather (Caluna vulgaris, Erica umbellata)
- Honeydew (all types of honeydew honeys)
- Manuka (Leptospermum Scoparium
- Strawberry tree honey (Arbutus menziesii)
- Sweet chestnut (Castanea sativa)
- Tualang (Koompassia excelsa)

Antibacterial properties

The antimicrobial effect of honey is due to different substances and depends on the botanical origin of honey 70, 223, 251, 252, 254

The antibacterial properties of honey have been reviewed above. The dependence of the antibacterial activity on the botanical origin is less clear cut than the antioxidant properties of honey. This can be explained by two facts. On one hand, there are different antibacterial factors: hydrogen peroxide, different honey components, most of all acids, and also phenolics, on the other a part of the antibacterial substances are added by the bees⁷⁰.

The hydrogen peroxide in honey is produced by glucose oxidase and destroyed by catalase. The resultant between the two enzymes will determine the peroxide accumulation capacity of honey.

According to White and Dustmann the peroxide accumulation capacity of honey depends on the botanical origin of honey. Generally, dark honeys have a higher activity 122, 356.

The non-peroxide, antibacterial activity depends also on the botanical source of honey ^{70, 342}, but there was no clear cut correlation between honey colour and non-peroxide activity. Taormina et al found that darker honeys (buckwheat, blueberry) have a significant non-peroxide activity ³³⁴

Book of Honey, Chapter 8

Manuka is considered the honey with the strongest antibacterial properties ²⁵⁴, but there is increasing evidence that other unifloral honeys, most of them with a dark colour have a similarly high antibacterial potency (table 7).

Table 8. A: Antibacterial potency of unifloral honeys

Honey type	Antibacterial potency, type of antibacterial activity	Reference
Summarising, antimicrobial effect	et of honey is due to different substances and depends o	n the botanical
OI	rigin of honey ^{70, 251, 252, 254} Dark colour	
Buckwheat	high potency, undetermined type	82
Blueberry	high potency, undetermined type	82
Chestnut	average to high, both peroxide and non-peroxide	70, 252, 342, 360
Cotton	high, undetermined, peroxide	252, 357
Fennel	High, peroxide	40
Gelam	High, peroxide and non-peroxide	249
Heather	low to high, undetermined type	70, 252
Honeydew, dark, both coniferous	high: both peroxide and non peroxide	70 81, 122, 233, 252
and non coniferous		40
Jarrah	high: peroxide and non peroxide	171
Kanuka	High: non peroxide	166, 361
Linen vine (Cuba)	high, undetermined type	35
Manuka	high: peroxide and non-peroxide	70, 252
Marri (red gum)	high: peroxide and non peroxide	171
Medlar	high: non-peroxide	196
Tualang	high: peroxide and non peroxide	195, 332
	Intermediate colour	
Eucalyptus,	low to high: peroxide and non peroxide	70, 81, 342, 358
Linden,	low to high: peroxide and non peroxide	252, 342
Revanil	high: peroxide and non peroxide	209
Thyme	low to high: peroxide and non-peroxide	81, 93
Tupello	average: peroxide	357
Ulmo	high: probably peroxide	319
Annia	Light colour	70, 342
Acacia Christmas vina (Cuba)	low-average: undetermined, non-peroxide	35
Christmas vine (Cuba)	low, undetermined type	81, 256
Borage Willow borb (Finland)	low-medium	169
Willow herb (Finland)	high, undetermined	81, 94, 252, 357
Clover	Average, undetermined, peroxide,	70, 342, 358
Lavender	medium: undetermined or non-peroxide	342, 357
Lucerne	low: undetermined and peroxide	358 172
Rosemary	low to high, undetermined, non-peroxide	70, 342, 357
Orange	low-average: peroxide and non-peroxide	52, 70, 81, 252
Rape	low to high: peroxide and non peroxide	70, 342
Rhododendron	low to high, undetermined or non-peroxide	70, 342
Sunflower	low-average: undetermined or non-peroxide	70, 342
Taraxacum	low-high: undetermined, non-peroxide	10, 542

B: Summary Antibacterial activity of honey

High activity

blueberry, buckwheat, chestnut, cotton, fire-weed, gelam, heather, jarrah, honeydew, linen vine, manuka, red gum, revanil, tualang, ulmo

Intermediate activity

eucalyptus, clover, lavender, linden, rape, rhododendron, rosemary, thyme, tupello

Low activity

acacia, Christmas vine, borage, , lucerne, orange

Imunostimulating effects

Apalbumine 1, the dominant royal jelly in honey with immunostimulating properties, is present in unifloforal honeys in different quantities. The quantity of apalbumine, and also the immunostimulating properties, decrease in the following order: Chestnut > dandelion > Rape, Linden, Acacia ⁶⁵

Prebiotic properties

It is not clear whether all types of honey exibit prebiotic effects and whether some honeys have a stronger prebiotic effect. Sour-wood, alfalfa, sage and clover honeys have been shown to have prebiotic activity.

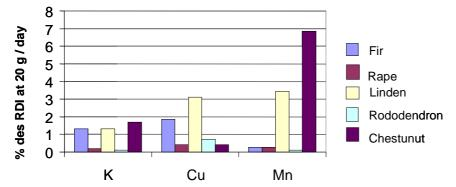
It was shown that the prebiotic activity of chestnut honey is bigger than that of acacia honey²²⁵.

Oligosaccharides from honeydew honey have prebiotic activity³¹⁰. Theoretically honeydew honeys, containing more oligosaccharides should have a stronger prebiotic activity than blossom honeys. There is need of more research on prebiotic activity of unifloral honeys.

Mineral content

The mineral composition of honey depends on the botanical origin of honey^{58, 73, 229, 298, 338}

Variation of honey mineral content, after⁵⁸



Lavandula stoechas, Citrus spp. and Echium plantagineum honeys collected in Portugal were determined by fluorometry after reaction with 2.3-diaminonaphthalene. The selenium levels of the honey samples studied were low, ranging from <1.0 to 2.91 $\mu g/100$ g fresh weight. The honeys from Erica spp., C sativa and E. plantagineum presented the highest selenium values from all the honeys studied (median values 1.69, 1.51 and 1.51 $\mu g/100$ g fresh weight), and the honeys from Eucalyptus spp., L stoechas and Citrus spp. presented the lowest values (median values 1.33, 1.28 and 1.20 $\mu g/100$ g fresh weight). The selenium content of Erica spp., was significantly higher than that observed for the Eucalyptus spp., L. stoechas and Citrus spp. and the selenium level of the Eucalyptus spp., was also significantly lower than that observed C. sativa and E. plantagineum honeys 102 .

Gastroprotective properties

The content of nitrate (NO₃) in honey is thought to be the causative action of the gastroprotective action of honey. Dark honeys like honeydew and sweet chestnut had considerably higher concentration than light honeys (acacia, orange blossom, lavender, sunflower, arbutus) ⁶¹

HONEY PRODUCED BY DIFFERENT HONEYBEES

Apis mellifera honey

Most studied honeys are those produced by *Apis mellifera*, which is spread all over the world. In Europe there are different local honeybee *Apis mellifera* subspecies, but there are very few studies comparing the biological properties of the different species as there are generally no differences in the honeys produced by these bees. In a study in Scilly the honeys produced by the local black bees *Apis mellifera ssp. Sicula* had about 10 times higher content of polyphenolics and higher antibacterial activity than the same honey species produced by other *Apis mellifera* bees³³⁷.

Honey of different Asian honeybees

In Asia some of the honey is produced by local bee species: *Apis cerana*, *Apis dorsata*, *Apis florae and Apis laboriosa*. In one study in all these honeys both peroxide and non-peroxide antibacterial activity was encountered, Apis florea honey having the highest activity. However it is not clear whether the differences encountered are due to the bee or to the honey plant species ¹⁵⁰. Tualang honey from Malasia, produced by *Apis dorsata* has an exceptionally high antibacterial activity, comparable to that of Manuka honey ^{235, 270, 332}

Stingless bee honey

Honey from different stingless bees has considerable antibacterial activity^{76, 112, 172, 244, 290, 336} in some honeys being comparable to the one of Manuka honey^{76, 290, 336}. Stingless bee honey from Ghana had a higher antibiotic activity than 8 synthetic antibiotics²¹⁰. Honey from the Brazilian stingless bee Plebeija spp. had a higher antioxidant activity than the honey gather in comparable hives nearby by the africanized bee *A.Melifera* ¹¹⁸. The antibacterial activity of honeys from 5different Brazilian stingless bees is different²⁴⁵.

QUANTITY AND TIME OF HONEY INGESTION

From nutrition point of view honey is a sugar. For sweeteners a maximum of 40 to 50 g per day is generally accepted. Taking into consideration that other sugars are also ingested a quantity of 20 g daily can be recommended. However it should be remembered, that for health enhancing and medical purposes higher amounts, 50 to 80 g of honey per day are recommended (see Chapter 8 on honey and medicine). But such high intake should be limited to a certain period of time.

HONEY USES

Food industry







Due to its various favourable properties honey is used as an additive to a variety of food and beverages (see Table 5). The application of honey as a food additive is based on its manifold properties. The antibacterial effect of honey (see part II) counteracts microbial spoilage of food, e.g. of meat ²⁶⁹. The antioxidant effect of honey prevents oxidation of food during storage. Honey acts against lipid oxidation of meat ^{239, 269} and is thus a efficient meat additive for preventing oxidation spoilage, e.g. to poultry ⁴¹ or to meat and muscle of unspecified origin ²⁶⁹. Effects of honey against enzymatic browning of fruits and vegetables ⁹⁶, soft drinks ²¹⁵

light raisin ²⁴⁰, apple slices ²⁷⁹ have been reported. Honey enzymes have a clearing effect in fruit juices and fruit drinks manufacturing ^{216, 279}. Other physical and sensory properties make honey a good candidate for an additive to a wide variety of food: good sensory and rheological properties, superior microwave reactivity than synthetic sugars etc. More information on honey application in food is available through the American National Honey Board (http://www.nhb.org/foodtech/index.html).

Honey enhances the growth of dairy starter cultures in milk and milk products. Especially species with week growth rates in milk such as bifidobacteria are usually fortified by growth enhancers or by honey. The growth rate of two bifidobacteria Bf-1 and Bf-6 in milk can be stimulated by the addition of honey to milk ³⁴⁶. The effect of honey was more pronounced than the one caused by common growth enhancers based on other oligosaccharides. Thus, honey can be used as a prebiotic additive to probiotic milk products.

Honey added to non fat dry milk has a favourable influence on some other "good bacteria" ⁹⁹ The milk was incubated with *Streptococcus thermophilus*, Lactobacillus acidophilus, *Lactobacillus delbrueckii* subsp. *bulgaricus*, or *Bifidobacterium bifidum*. Honey supported the growth of all strains. The authors conclude that various oligosaccharides found in honey may be responsible for the enhanced lactic acid production by bifidobacteria.

Due to its antioxidant activity the addition of honey to patties seems to prevent formation of heterocyclic aromatic amine and overall mutagenicity in fried ground-beef patties ³²¹.

Acacia honey did not affect the survival of the microbial flora of yoghurt during a 6 week refrigerated storage period ³⁴⁷. Also, honey had no effect on pH and lactic acid levels of the final products. In addition, at a rate of approximately 3.0% (w/v), it highly improves the sensory quality of the product without having a detrimental effect on characteristic lactic acid bacteria. Another study with sunflower honey showed that addition of honey (2,4 and 6 %) increased the values of *Streptococcus thermophilus* and *Lactobacillus delbrueckii subsp. bulgaricus* values, optimum sweetness was at 4 % honey³¹⁵.

Another main application of honey in food industry is in baking, cereal and the confectionary industry. A review on these applications is summarised in a PhD study ³²⁸. Proposed advantages of honey additions to baked goods are moisture retention, good texture, improved baking, flavour and sensory properties.

Acacia and chestnut honey had a stimulatory effect on the growth of Lactobacillus casei Lc-01 in cow's and goat's $milk^{324}$

An overview of the different application of honey in food industry is given in the table below. A wide variety of the application research on different application of honey as a food additive has been commissioned by the American National Honey Board. (www.honey.com) All the mentioned applications showcase a detailed description of the research carried out, together with comprehensive explanations of the honey use.

Table 9: Honey applications in the food industry

Use	Explanation
Sweetener for: sport beverages, non-alcoholic fruit beverages, ice tea, yoghurt drinks, chocolate milk beverages; fermented beverages; vinegar, vegetable juices; in mead production	supplies different natural honey flavours and colours; honey sugars are fermentable and give alcoholic drinks unique flavours; prevents browning due to antioxidative properties
Additive to poultry and other meat, to fruit and vegetable processing	Antioxidant and preservative (anti-bacterial) properties, reduces browning, improves sensory properties
Additive to microwave foods: cakes, muffins, cookies, glazes	Superior microwave reactivity and water activity managements than synthetic sugars
Additive to flour bagels, cereals, chicken marinades, French fries, bread, pasta, extruded snacks, corn chips, potato chips	Improves sensory properties, adds/retains moisture due to hygroscopic properties; improves browning due to reducing sugars;
Additive to frozen ice cream and dough	Better stability and sensory properties
Additive to fruit spreads, peanut butter, nut spread,	Better storability and sensory properties
Additive to salsas and sauces	Neutralises sour and burn intensity
Additive to fried or roasted beef, poultry	Reduces the formation of heterocyclic aromatic amines and their mutagenic effects
Dried honey	Convenient as consistent in texture, flavour and colour, allowing blending with other dry ingredients









Honey in cosmetics

Since old times honey was used in cosmetics. Queen Cleopatra took a bath of honey and milk for her beauty. Today honey is also contained in many cosmetic products. It is a component of the water soluble part of cosmetic emulsions as a humidifier for the cosmetics product and for the skin. Generally, honey cosmetics is suitable for all skin types. Honey is hygroscopic, antibacterial and fungicide, and its ingredients nurture the skin. It is mildly acetic and contributes to strengthening the upper acetic protective skin layer (pH of the skin is 5.5).

Honey cosmetic products













Shampoo, Hairbalm and purifying lotion with honey

A hand cream and sun cream with honey

Mask is the best form that complies with the consistency of honey. It nourishes the skin and keeps it moisturized. Regular use of them keeps skin juvenile and retards wrinkle formation. To mix the ingredients you can use mixer. They are left for about ½ an hour, then removed using a gauze and warm water and then washed.

Simple recipes for honey cosmetics taken from different Internet sources Face Masks

Cleopatra mask

Honey 1 teaspoonful Milk 1 tablespoonful Egg white of 1 egg



Egg yolk mask

Honey 1 teaspoonful Glycerin 1 teaspoonful Egg yolk of 1 egg

Fairness Mask

Honey 10 g

Distilled water 155 ml + alcohol 70% 30 ml $\,$

Borax 4 g

Bergamot oil 3 drops + orange oil 2drops

Hand Care

Emulsion for hands

Honey 2 teaspoonful Almond oil 1 teaspoonful Perfume few drops

Massage your hands, leave for a while and wash if you need.

Honey mask

Place a cloth in warm water and apply to your face to open the pores. Smear on honey, and leave on for 15 to 30 minutes. Rinse off with warm water, then use cold water to close the pores.

Use once a week.

Egg white mask

Honey 1 teaspoonful Glycerin 1 teaspoonful Egg White of 1 egg

Quick mask

Honey 100 g Alcohol 25 ml Water 25 ml

Paste for hands

Honey 10 g Wheat flour 6 g Water 4 g Massage your hands



Honey Bath

Add 200-250 g of honey to the bathing water.

If used once in a while (e.g. every 2 weeks), it will keep on a good turger of the cells and nourishes the skin.



1/2 cup sea salt

2 tablespoons baking soda

1 cup boiling water

1 cup honey

2 cups milk

10 drops of vanilla oil

dissolve sea salt and baking soda in bathwater, dissolve honey in boiling water and add milk, add milk-honey mixture and vanilla oil to bathwater, swirl water to blend all ingredients

Cracked Lips

Honey 10 g Lemon juice 10 g To be used concomitantly with lip moisturizer containing Panthenol.



Further reading for this section: 110

ALLERGY, POTENTIAL HEALTH HAZARDS AND COUNTER INDICATIONS

Allergy

Up to 5 % of the population is suffering from allergies. Compared to other foods allergy to honey seems relatively uncommon. Recently honey allergy was reviewed ¹²³. In epidemiological studies with normal people the allergy incidence is very low. In one study in Turkey with 4331 students no honey allergy could be detected, while in another Turkish study with 3810 patients searching consultation in an allergy clinic the honey allergy incidence was 1.8 %.

The incidence of honey allergy, reported in a group of 173 food allergy patients was 2.3% as reported by ¹⁶⁵. In this study with allergic patients the allergy honey allergy is explained by the presence of honey components of bee origin or by dandelion and *Compositae* pollen.

Allergies reported can involve reactions varying from cough to anaphylaxis ⁷⁹.

It was also reported that patients allergic to pollen are rarely allergic to honey, although there is one reported case of honey pollen allergy⁸⁰.

Potential Health Hazards

Toxic compounds in honey

Honey as any other natural food can be contaminated from the environment, e.g. heavy metals, pesticides, antibiotics etc. Generally, the contamination levels found in Europe do not present a health hazard. ⁷¹.

A few plants are known to produce nectar containing toxic substances. Diterpenoids and pyrazolidine alkaloids are two main toxin groups relevant in nectar. Some plants of the *Ericaceae* family belonging to the sub-family *Rhododendron*, e.g. *Rhododendron ponticum* contain toxic polyhydroxylated cyclic hydrocarbons or diterpenoids ¹¹¹. Honey containing *R. ponticum* is called mad honey and is found in some regions of Turkey. Ingestion of this type of honey is not lethal, it causes some complaints such as dizziness, nausea-vomiting, sweating, weakness, blurred vision, convulsions and loss of consciousness, extremity paresthesia, excessive perspiration and salivation ⁷⁸. Toxicity of honey from other plants has also been reported: Datura plants (from Mexico and Hungary), belladonna flowers and Hyoscamus niger plants (from Hungary), Serjania lethalis (from Brazil), Gelsemium sempervirens (from the American Southwest), Kalmia latifolia, Tripetalia paniculata and Ledum palustre ¹⁷⁵

Substances of the other toxin group, pyrazolidine alkaloids, are found in different honey types and the potential intoxication by these substances is reviewed by ¹²⁷

Cases of honey poisoning have been reported very rarely in the literature and concern mostly individuals from the following regions: Caucasus, Turkey, New Zealand, Australia, Japan, Nepal, South Africa and different countries in North and South America. The symptoms encountered after honey poisoning are vomiting, headache, stomach ache, unconsciousness, delirium, nausea and sight weakness. In general those poisonous plants are known to the local beekeepers, thus honey, which can contain poisonous substances is not marketed. To minimise risks of honey born poisoning in countries where plants with poisonous nectar are growing tourists are advised to buy honey from the market only and not from individual beekeepers.

Clostridium botulinum

There is a health concern for infants regarding the presence of *Clostridium (Cl.)* botulinum in honey. Since the presence of this bacterium in natural foods is ubiquitous and honey is a non sterilized packaged food from natural origin the risk of a low contamination level cannot be excluded. Spores of this bacterium can survive in honey, but they cannot build toxin. Thus, in the stomach of infants younger than one year the bacteria spores from honey can survive and theoretically build the toxin, while children older than 12 months can ingest honey without any risk. In some cases, infant botulism has been attributed to ingestion of honey ^{103, 333}. In Germany one case of infant botulism per year is reported ²⁶³. As a result of the reported infant botulism cases some honey packers (e.g. the British Honey Importers and Packers Association) place a warning on the honey label that "honey should not be given to infants under 12 months of age".

In 2002 a scientific committee of the EU examined the hazard of *Cl. botulinum* in honey It has concluded that microbiological examinations of honey are necessary for controlling the spore concentration in honey, as the incidence of *Cl. botulinum* is relatively low and sporadic and as such tests will not prevent infant botulism. Thus, in the EU countries the health authorities have not issued a regulation for placing a warning label on honey jars¹³⁸.

HEALTH CLAIMS FOR HONEY

According to the EU Regulation 1924/2006 ¹⁴⁰ different health claims can be made: The claims are classified using the Passclaim project classification of the International Life Science Institute (ILSI) ⁴⁴, wherever possible In the Passclaim project the claims are classified into the following subject areas:

1. Diet-related cardiovascular disease

- 2. Bone health and osteoporosis
- 3. Physical performance and fitness
- 4. Body weight regulation, insulin sensitivity and diabetes risk
- 5. Diet-related cancer
- 6. Mental state and performance
- 7. Gut health, digestion and immunity

Honey health claims

Quantity and time of honey ingestion

The health enhancing effects in human adults, described in this report were mostly achieved after ingestion of 50 to 80 g of honey per day.

The health claims of honey which are reported below are valid for intakes of following amounts of honey:

- Adults: after ingestion of 50 to 80 g per day by adults,
- General (adults or infants): 0.8 g to 1.2 g honey per g human weight

The health effects reported in the different publications reported above were measured mostly after $\underline{2}$ to $\underline{3}$ weeks of daily honey ingestion. Practical apitherapists suggest a daily honey ingestion for 1.5 to 2 months $\underline{227,293}$.

The main honey health claims for honey are

Physical performance and fitness

Honey is high carbohydrate food and its ingestion increases performance and fitness

Ingestion of honey increases performance and fitness

Gut health and digestion

Long term ingestion of honey can improve gut and gastroenterological health

Immunity

Long term ingestion of honey can improve the immunological reaction towards infections

Specific nutritional effects

Nutrition of infants

- Honey should not be given to infants less than one year old
- Honey can be recommended as food for infants older than one year..

Nutrition of Diabetes II patients

There evidence that honey can used as a sweetener by humans with diabetes II. Any honey can be used for this purpose, the most suitable honey is acacia honey (Robinia pseudoacacia), as it has the lowest GI.

References

- 1. AAZZA, S; LYOUSSI, B; ANTUNES, D; MIGUEL, M G (2014) Physicochemical characterization and antioxidant activity of 17 commercial Moroccan honeys. *International journal of food sciences and nutrition* 65 (4): 449-457.
- 2. ABDELMONEM, A M; RASHEED, S M; MOHAMED, A S (2012) Bee-honey and yogurt: a novel mixture for treating patients with vulvovaginal candidiasis during pregnancy. *Archives of Gynecology and Obstetrics* 286 (1): 109-114.
- 3. ABDUL-GHANI, A S; DABDOUB, N; MUHAMMAD, R; ABDUL-GHANI, R; QAZZAZ, M (2008) Effect of Palestinian Honey on Spermatogenesis in Rats. *Journal of Medicinal Food* 11 (4): 799-802.

- 4. ABDULRHMAN, M (2016) Honey as a Sole Treatment of Type 2 Diabetes Mellitus. *Endocrinol Metab Syndr*, 5, http://dx.doi.org/10.4172/2161-1017.1000232
- 5. ABDULRHMAN, M; EL-HEFNAWY, M; HUSSEIN, R; EL-GOUD, A (2009) The glycemic and peak incremental indices of honey, sucrose and glucose in patients with type 1 diabetes mellitus: effects on C-peptide level—a pilot study. *Acta Diabetol*. DOI:10.1007/s00592-009-0167-7
- 6. ABUBAKAR, M B; ABDULLAH, W Z; SULAIMAN, S A; SUEN, A B (2012) A Review of Molecular Mechanisms of the Anti-Leukemic Effects of Phenolic Compounds in Honey. *International Journal of Molecular Sciences* 13 (11): 15054-15073.
- 7. ABUHARFEIL, N; AL ORAN, L; ABO-SHEHADA, M (2008) The effects of bee honey on the proliferative activity of human B and T lymphocytes and activity of phagocytes. *Food and Agricultural Immunology* (11): 169-177.
- 8. AGRAWAL, O P; PACHAURI, A; YADAV, H; URMILA, J; GOSWAMY, H M; CHAPPERWAL, A; BISEN, P S; PRASAD, G B K S (2007) Subjects with impaired glucose tolerance exhibit a high degree of tolerance to honey. *Journal of Medicinal Food* 10 (3): 473-478.
- 9. AHMAD, A; AZIM, M K; MESAIK, M A; NAZIMUDDIN; KHAN, R A (2008) Natural honey modulates physiological glycemic response compared to simulated honey and D-Glucose. *Journal of Food Science* 73 (7): H165-H167.
- 10. AHMAD, A; KHAN, R A; MESAIK, M A (2009) Anti inflammatory Effect of Natural Honey on Bovine Thrombin-induced Oxidative Burst in Phagocytes. *Phytotherapy Research* 23 (6): 801-808.
- 11. AHMAD, I; JIMENEZ, H; YAACOB, N S; YUSUF, N (2012) Tualang Honey Protects Keratinocytes from Ultraviolet Radiation-Induced Inflammation and DNA Damage. *Photochemistry and Photobiology* 88 (5): 1198-1204.
- 12. AHMAD, T A F T; JUBRI, Z; RAJAB, N F; RAHIM, K A; YUSOF, Y A M; MAKPOL, S (2013) Gelam Honey Protects against Gamma-Irradiation Damage to Antioxidant Enzymes in Human Diploid Fibroblasts. *Molecules* 18 (2): 2200-2211.
- 13. AHMED, A; KHAN, R A; AZIM, M K; SAFEED, S; MESAIK, M A; AHMED, S; IMRAN, I (2011) Effect of Natural Honey on Human Platelets and Blood Coagulation Proteins. *Pak J Pharm Sci* 24: 389-397.
- 14. AHMED, S; OTHMAN, N H (2013) Honey as a Potential Natural Anticancer Agent: A Review of Its Mechanisms. *Evidence-based complementary and alternative medicine*
- 15. AKANMU, M A; OLOWOOKERE, T A; ATUNWA, S A; IBRAHIM, B O; LAMIDI, O F; ADAMS, P A; AJIMUDA, B O; ADEYEMO, L E (2011) Neuropharmacological Effects of Nigerian Honey in Mice. *African Journal of Traditional Complementary and Alternative Medicines* 8 (3): 230-249.
- 16. AL WAILI, N S (2004) Natural honey lowers plasma glucose, C-reactive protein, homocysteine, and blood lipids in healthy, diabetic, and hyperlipidemic subjects: Comparison with dextrose and sucrose 152. *Journal Med.Food* 7 (1): 100-107.
- 17. AL WAILI, N S; SALOM, K; BUTLER, G; AL GHAMDI, A A (2011) Honey and Microbial Infections: A Review Supporting the Use of Honey for Microbial Control. *Journal of Medicinal Food* 14 (10): 1079-1096.
- 18. AL WAILI, N S; SALOOM, K Y; AL WAILI, T N; AL WAILI, A N; AKMAL, M; AL WAILI, F S; AL WAILI, H N (2006) Influence of various diet regimens on deterioration of hepatic function and hematological parameters following carbon tetrachloride: a potential protective role of natural honey. *Natural Product Research* 20 (13): 1258-1264.
- 19. AL-MAMARY, M; AL-MEERI, A; AL-HABORI, M (2002) Antioxidant activities and total phenolics of different types of honey. *NUTRITION RESEARCH* 22 (9): 1041-1047.
- 20. AL-QUASSEMI, R; ROBINSON, R K (2003) Some special nutritional propeties of honey a brief review. *Nutrition & Food Science* 33 (6): 254-260.

- 21. AL-RAHBI, B; ZAKARIA, R; OTHMAN, Z; HASSAN, A; AHMAD, A H (2014) Enhancement of BDNF Concentration and Restoration of the Hypothalamic-Pituitary-Adrenal Axis Accompany Reduced Depressive-Like Behaviour in Stressed Ovariectomised Rats Treated with Either Tualang Honey or Estrogen. *Scientific World Journal*
- 22. AL-RAHBI, B; ZAKARIA, R; OTHMAN, Z; HASSAN, A; ISMAIL, Z I M; MUTHURAJU, S (2014) Tualang honey supplement improves memory performance and hippocampal morphology in stressed ovariectomized rats. *Acta Histochemica* 116 (1): 79-88.
- 23. AL-WAILI, N S (2003) Effects of daily consumption of honey solution on hematological indices and blood levels of minerals and enzymes in normal individuals. *Journal of Medicinal Food* 6 (2): 135-140.
- 24. AL-WAILI, N S (2004) Investigating the antimicrobial activity of natural honey and its effects on the pathogenic bacterial infections of surgical wounds and conjunctiva 154. *Journal of Medicinal Food* 7 (2): 210-222.
- 25. AL-WAILI, N S (2004) Natural honey lowers plasma glucose, C-reactive protein, homocysteine, and blood lipids in healthy, diabetic, and hyperlipidemic subjects: Comparison with dextrose and sucrose. *Journal of Medicinal Food* 7 (1): 100-107.
- 26. AL-WAILI, N S (2004) Topical honey applications vs. acyclovir for the treatment of recurrent herpes simplex lesions. *Medical Science Monitor* 10 (8): 94-98.
- 27. AL-WAILI, N S; AL-WAILI, F S; AKMAL, M; ALI, A; SALOM, K Y; AL GHAMDI, A A (2014) Effects of natural honey on polymicrobial culture of various human pathogens. *Archives of Medical Science* 10 (2): 246-250.
- 28. AL-WAILI, N S; BONI, N S (2003) Natural honey lowers plasma prostaglandin concentrations in normal individuals. *Journal of Medicinal Food* 6 (2): 129-133.
- 29. AL-WAILI, N S; HAQ, A (2004) Effect of honey on antibody production against thymus-dependent and thymus-independent antigens in primary and secondary immune responses. *Journal of Medicinal Food* 7 (4): 491-494.
- 30. ALJADI, A M; KAMARUDDIN, M Y (2003) Isolation and Identification of Phenolic Acids in Malaysian Honey with Antibacterial Properties. *Turk J Med Sci* 33: 229-236.
- 31. ALJADI, A M; KAMARUDDIN, M Y (2004) Evaluation of the phenolic contents and antioxidant capacities of two Malaysian floral honeys. *Food Chemistry* 85 (4): 513-518.
- 32. ALLSOP, K A; MILLER, J B (1996) Honey revisited: A reappraisal of honey in pre-industrial diets. *B.J.Nutr.* 75 (4): 513-520.
- 33. ALVAREZ-SUAREZ, J; TULIPANI, S; ROMANDINI, S; BERTOLI, E; BATTINO, M (2009) Contribution of honey in nutrition and human health: a review. *Mediterr.J.Nutr.Met.* 2: DOI 10.1007/s12349-009-0051-6.
- 34. ALVAREZ-SUAREZ, J; TULIPANI, S; ROMANDINI, S; VIDAL, A; BATTINO, M (2009) Methodological Aspects about Determination of Phenolic Compounds and In Vitro Evaluation of Antioxidant Capacity in the Honey: A Review. *Curr.Anal.Chem* 5: 293-302.
- 35. ALVAREZ-SUAREZ, J M; TULIPANI, S; DIAZ, D; ESTEVEZ, Y; ROMANDINI, S; GIAMPIERI, F; DAMIANI, E; ASTOLFI, P; BOMPADRE, S; BATTINO, M (2010) Antioxidant and antimicrobial capacity of several monofloral Cuban honeys and their correlation with color, polyphenol content and other chemical compounds. *Food and Chemical Toxicology* 48 (8-9): 2490-2499.
- 36. ALVES, A; RAMOS, A; GONCALVES, M M; BERNARDO, M; MENDES, B (2013) Antioxidant activity, quality parameters and mineral content of Portuguese monofloral honeys. *Journal of Food Composition and Analysis* 30 (2): 130-138.
- 37. AMERICAN HONEY BOARD (2005) Honey-Nutrition and Health. National honey board: 1-27.

- 38. AMES, B N; SHIGENAGA, M; HAGEN, T (1993) Oxidants, antioxidants, and the degenerative diseases of aging. *Proc.Natl.Acad.Sci.USA* 90: 7915-7922.
- 39. AMMAR, E I M; KHALIL A; EID M (2015) IMPACT OF FORTIFICATION WITH HONEY ON SOME PROPERTIES OF BIO-YOGHURT. *JMBFS* doi: 10.15414/jmbfs.2015.4.6.503-508
- 40. ANTHIMIDOU, E; MOSSIALOS, D (2013) Antibacterial Activity of Greek and Cypriot Honeys Against Staphylococcus aureus and Pseudomonas aeruginosa in Comparison to Manuka Honey. *Journal of Medicinal Food* 16 (1): 42-47.
- 41. ANTONY, S; RIECK, J R; DAWSON, P L (2000) Effect of dry honey on oxidation in turkey breast meat. *Poultry Science* 79 (12): 1846-1850.
- 42. ARCOT, J; BRAND-MILLER, J (2005) A preliminary assessment of the glycemic index of honey. http://www.rirdc.gov.aw/reports/HBE/05-027sum.html (2005): 1-24.
- 43. ARIEFDJOHAN, M W; MARTIN, B R; LACHCIK, P J; WEAVER, C M (2008) Acute and chronic effects of honey and its carbohydrate constituents on calcium absorption in rats. *Journal of agricultural and food chemistry* 56 (8): 2649-2654.
- 44. ASP, N; BRYNGELSSON, S (2008) Health Claims in Europe: New Legislation and PASSCLAIM for Substantiation. *The Journal of nutrition* 138: 1210S-1215S.
- 45. ATAYOGLU, A T; SOYLU, M; SILICI, S; INANC, N (2016) Glycemic index values of monofloral Turkish honeys and the effect of their consumption on glucose metabolism*. *Turkish Journal of Medical Sciences* 46: 483-488.
- 46. ATTANZIO, A; TESORIERE, L; ., A M; LIVREA, M A (2016) Monofloral honeys by Sicilian black honeybee (Apis mellifera ssp. sicula) have high reducing power and antioxidant capacity. *Heliyon* 2: e00193.
- 47. AZIM, M K; SAJID, M (2009) Evaluation of Nematocidal Activity in Natural Honey. *Pakistan Journal of Botany* 41 (6): 3261-3264.
- 48. AZIZ, A; RADY, H; AMER, M; KIWAN, H (2009) Effect of Some Honey Bee Extracts on the Proliferation, Proteolytic and Gelatinolytic Activities of the Hepatocellular Carcinoma Hepg2 Cell Lin. *Austr.J.Bas.Appl.Sci* 3: 2754-2769.
- 49. AZMAN, K F; ZAKARIA, R; ABDUL AZIZ, C B; OTHMAN, Z (2016) Tualang Honey Attenuates Noise Stress-Induced Memory Deficits in Aged Rats. *Oxidative medicine and cellular longevity*, http://dx.doi.org/10.1155/2016/1549158
- 50. BAHRAMI, M; ATAIE-JAFARI, A; HOSSEINI, S; FORUZANFAR, M H; RAHMANI, M; PAJOUHI, M (2009) Effects of natural honey consumption in diabetic patients: an 8-week randomized clinical trial. *International journal of food sciences and nutrition* 60 (7): 618-626.
- 51. BAKR, I; TAREK H.; MOHAMED, T; TAMMAM, A; EL-GAZZAR, F (2015) Characteristics of Bioyoghurt Fortified With Fennel Honey. *Int J Curr Micr App Sci* 4: 959-970.
- 52. BALTRUSAITYTE, V; VENSKUTONIS, P R; CEKSTERYTE, V (2007) Antibacterial activity of honey and beebread of different origin against S-aureus and S-epidermidis. *Food Technology and Biotechnology* 45 (2): 201-208.
- 53. BALTRUSAITYTE, V; VENSKUTONIS, P R; CEKSTERYTE, V (2007) Radical scavenging activity of different floral origin honey and beebread phenolic extracts. *Food Chemistry* 101 (2): 502-514.
- 54. BATUMALAIE, K; SAFI, S Z; YUSOF, K M; ISMAIL, I S; SEKARAN, S D; QVIST, R (2013) Effect of Gelam Honey on the Oxidative Stress-Induced Signaling Pathways in Pancreatic Hamster Cells. *International Journal of Endocrinology*

- 55. BEGUM, S B; ROOBIA, R R; KARTHIKEYAN, M; MURUGAPPAN, R M (2015) Validation of nutraceutical properties of honey and probiotic potential of its innate microflora. *LWT Food Science and Technology* 60: 743-750.
- 56. BEHBAHANI, M (2014) Anti-HIV-1 Activity of Eight Monofloral Iranian Honey Types. Plos One 9 (10)
- 57. BEJAN, V; LACATIS, D; PETRUS, V; BEJAN, V V; CRETEANU, G (1978) L'emploi du fructose dans le regime du diabete sucre insulino-dependant, *IIIe Symposium International d'Apitherapie*, 11-15 Septembre 1978, Portoroz, Yougoslavie, Apimondia, Bukarest, 1978: pp 382-384.
- 58. BENGSCH, E (1992) Connaissance du miel. Des oligo-éléments pour la santé. *Rev.franç.apicult.* (521): 383-386.
- 59. BERETTA, G; ARTALI, R; CANEVA, E; ORLANDINI, S; CENTINI, M; FACINO, R M (2009) Quinoline alkaloids in honey: Further analytical (HPLC-DAD-ESI-MS, multidimensional diffusion-ordered NMR spectroscopy), theoretical and chemometric studies. *Journal of Pharmaceutical and Biomedical Analysis* 50 (3): 432-439.
- 60. BERETTA, G; GRANATA, P; FERRERO, M; ORIOLI, M; FACINO, R M (2005) Standardization of antioxidant properties of honey by a combination of spectrophotometric/fluorimetric assays and chemometrics. *Analytica Chimica Acta* 533 (2): 185-191.
- 61. BERETTA, G; VISTOLI, G; CANEVA, E; ANSELMI, C; FACINO, R M (2009) Structure elucidation and NMR assignments of two new pyrrolidinyl quinoline alkaloids from chestnut honey. *Magnetic resonance in Chemistry* 47 (5): 456-459.
- 62. BERG, A; KONIG, D (2008) The glycaemic index of different German honeys. *Ernahrungs-Umschau* 55 (12): 720-725.
- 63. BERTONCELJ, J; DOBERSEK, U; JAMNIK, M; GOLOB, T (2007) Evaluation of the phenolic content, antioxidant activity and colour of Slovenian honey. *Food Chemistry* 105 (2): 822-828.
- 64. BIANCHI, E M (1977) Honey: Its importance in children's nutrition. Amer. Bee J. 117 (12): 733.
- 65. BILIKOVA, K; SIMUTH, J (2010) New Criterion for Evaluation of Honey: Quantification of Royal Jelly Protein Apalbumin 1 in Honey by ELISA. *Journal of agricultural and food chemistry* 58 (15): 8776-8781.
- 66. BILSEL, Y; BUGRA, D; YAMANER, S; BULUT, T; CEVIKBAS, U; TURKOGLU, U (2002) Could honey have a place in colitis therapy? Effects of honey, prednisolone, and disulfiram on inflammation, nitric oxide, and free radical formation. *Digestive Surgery* 19 (4): 306-311.
- 67. BISWAS, B K (2009) Effects of Honey on Feed Consumption and Body Weight of Sprague-Dawley and Obese Rats. *Journal of the American Association for Laboratory Animal Science* 48 (5): 613.
- 68. BLASA, M; CANDIRACCI, M; ACCORSI, A; PIACENTINI, M; ALBERTINI, M; PIATTI, E (2006) Raw *Millefiori* honey is packed full of antioxidants. *Food Chemistry* 97 (2): 217-222.
- 69. BOGDANOV, S (1984) Characterisation of antibacterial substances in honey. *Lebensmittel-Wissenschaft* + [i.e.und] Technologie.Food science + technology.Science + technologie alimentaire 17: 74-76.
- 70. BOGDANOV, S (1997) Nature and origin of the antibacterial substances in honey. *Lebensmittel-Wissenschaft* + [i.e.und] Technologie.Food science + technology.Science + technologie alimentaire 30 (7): 748-753.
- 71. BOGDANOV, S (2006) Contaminants of bee products. Apidologie 38 (1): 1-18.
- 72. BOGDANOV, S; BLUMER, P (2001) Natürliche antibiotische Eigenschaften des Honigs. *Schweizerische Bienen-Zeitung* 124 (2): 18-21.

- 73. BOGDANOV, S; HALDIMANN, M; LUGINBUHL, W; GALLMANN, P (2007) Minerals in honey: environmental geographical and botanical aspects
 19. *Journal of Apicultural Research* 46 (4): 269-275.
- 74. BOGDANOV, S; JURENDIC, T; SIEBER, R; GALLMANN, P (2008) Honey for Nutrition and Health: A Review. *J.Am.*. *Coll.Nutr.* 27: 677-689.
- 75. BOGDANOV, S; RUOFF, K; PERSANO ODDO, L (2007) Physico-chemical methods for the characterisation of unifloral honeys: a review. *Apidologie* 35: S4-S17.
- 76. BOORN, K L; KHOR, Y Y; SWEETMAN, E; TAN, F; HEARD, T A; HAMMER, K A (2010) Antimicrobial activity of honey from the stingless bee Trigona carbonaria determined by agar diffusion, agar dilution, broth microdilution and time-kill methodology. *JOURNAL OF APPLIED MICROBIOLOGY* 108 (5): 1534-1543.
- 77. BORNET, F; HAARDT, M J; COSTAGLIOLA, D; BLAYO, A; SLAMA, G (1985) Sucrose or honey at breakfest have no additional acute hyperglycaemic effect over an isoglucic amount of bread in Type 2 diabetic patients. *Diabetologia* 28: 213-217.
- 78. BOSTAN, M; BOSTAN, H; KAYA, A O; BILIR, O; SATIROGLU, O; KAZDAL, H; KARADAG, Z; BOZKURT, E (2010) Clinical Events in Mad Honey Poisoning: A Single Centre Experience. *Bulletin of Environmental Contamination and Toxicology* 84 (1): 19-22.
- 79. BOUSQUET, J; CAMPOS, J; MICHEL, F B (1984) Food intolerance to honey. Allergy 39 (1): 73-75.
- 80. BOUSQUET, J; CAMPOS, J; MICHEL, F B (1984) Food intolerance to honey. Allergy 39 (1): 73-75.
- 81. BRADY, N; MOLAN, P; BANG, L (2004) A survey of non-manuka New Zealand honeys for antibacterial and antifungal activities
 69. *Journal of Apicultural Research* 43 (2): 47-52.
- 82. BRUDZYNSKI, K (2006) Effect of hydrogen peroxide on antibacterial activities of Canadian honeys. *Canadian Journal of Microbiology* 52: 1228-1237.
- 83. BRUDZYNSKI, K; KIM, L (2010) Storage-induced chemical changes in active components of honey deregulate its antibacterial activity. *Food Chem* doi:10.1016/j.foodchem.2010.11.151
- BRUDZYNSKI, K; MIOTTO, D (2011) Honey melanoidins: Analysis of the compositions of the high
 molecular weight melanoidins exhibiting radical-scavenging activity. Food Chemistry 127 (3): 10231030.
- 85. BRUDZYNSKI, K; MIOTTO, D (2011) The recognition of high molecular weight melanoidins as the main components responsible for radical-scavenging capacity of unheated and heat-treated Canadian honeys. *Food Chemistry* 125 (2): 570-575.
- 86. BRUDZYNSKI, K; MIOTTO, D (2011) The recognition of high molecular weight melanoidins as the main components responsible for radical-scavenging capacity of unheated and heat-treated Canadian honeys. *Food Chem* 125 (doi:10.1016/j.foodchem.2010.09.049): 570-575.
- 87. BRUDZYNSKI, K; MIOTTO, D (2011) The relationship between the content of Maillard reaction-like products and bioactivity of Canadian honeys. *Food Chemistry* 124 (3): 869-874.
- 88. BRUDZYNSKI, K; SJAARDA C. (2015) Honey glycoproteins containing antimicrobial peptides, Jelleins of the Major Royal Jelly Protein 1, are responsible for the cell wall lytic and bactericidal activities of honey. *Plos One* ^doi: 10.1371/journal.pone.0120238. eCollection 2015
- 89. BUSSEROLLES, J; GUEUX, E; ROCK, E; MAZUR, A; RAYSSIGUIER, Y (2002) Substituting honey for refined carbohydrates protects rats from hypertriglyceridemic and prooxidative effects of fructose. *The Journal of nutrition* 132 (11): 3379-3382.

- 90. CANDIRACCI, M; CITTERIO, B; DIAMANTINI, G; BLASA, M; ACCORSI, A; PIATTI, E (2011) Honey Flavonoids, Natural Antifungal Agents Against Candida Albicans. *INTERNATIONAL JOURNAL OF FOOD PROPERTIES* 14 (4): 799-808.
- 91. CANDIRACCI, M; PIATTI, E; DOMINGUEZ-BARRAGAN, M; GARCIA-ANTRAS, D; MORGADO, B; RUANO, D; GUTIERREZ, J F; PARRADO, J; CASTANO, A (2012) Anti-inflammatory Activity of a Honey Flavonoid Extract on Lipopolysaccharide-Activated N13 Microglial Cells. *Journal of agricultural and food chemistry* 60 (50): 12304-12311.
- 92. CARTER, D A; BLAIR, S E; COKCETIN, N N; BOUZO, D; BROOKS, P; SCHOTHAUER, R; HARRY, E J (2016) Therapeutic manuka honey: no longer so alternative. *Frontiers in Microbiology* doi: 10.3389/fmicb.2016.00569
- 93. CEYHAN, N; UGUR, A (2001) Investigation of in vitro antimicrobial activity of honey. *RIVISTA DI BIOLOGIA BIOLOGY FORUM* 94 (2): 363-371.
- 94. CHANG, X; WANG, J H; YANG, S H; CHEN, S; SONG, Y J (2011) Antioxidative, antibrowning and antibacterial activities of sixteen floral honeys. *Food & Function* 2 (9): 541-546.
- 95. CHARYASRIWONG, S; HARUYAMA, T; KOBAYASHI, N (2016) In vitro evaluation of the antiviral activity of methylglyoxal against influenza B virus infection. *Drug Discoveries & Therapeutics*, 10: 201-210.
- 96. CHEN, L; MEHTA, A; BERENBAUM, M; ZANGERL, A R; ENGESETH, N J (2000) Honeys from different floral sources as inhibitors of enzymatic browning in fruit and vegetable homogenates. *Journal of agricultural and food chemistry* 48 (10): 4997-5000.
- 97. CHEPULIS, L M (2007) The Effects of Honey Compared With Sucrose and a Sugar-free Diet on Neutrophil Phagocytosis and Lymphocyte Numbers after Long-term Feeding in Rats. *JCIM* 4: DOI: 10.2202/1553-3840.1098.
- 98. CHEPULIS, L M; STARKEY, N J; WAAS, J R; MOLAN, P C (2009) The effects of long-term honey, sucrose or sugar-free diets on memory and anxiety in rats. *Physiology & Behavior* 97 (3-4): 359-368.
- 99. CHICK, H; SHIN, H S; USTUNOL, Z (2001) Growth and acid production by lactic acid bacteria and bifidobacteria crown in skim milk containing honey. *Journal of Food Science* 66 (3): 478-481.
- 100. CHUA, L S; RAHAMAN, N L A; ADNAN, N A; TAN, T T E (2013) Antioxidant Activity of Three Honey Samples in relation with Their Biochemical Components. *Journal of Analytical Methods in Chemistry*
- 101. CIULU, M; SOLINAS, S; FLORIS, I; PANZANELLI, A; PILO, M I; PIU, P C; SPANO, N; SANNA, G (2011) RP-HPLC determination of water-soluble vitamins in honey. *Talanta* 83 (3): 924-929.
- 102. COSTA-SILVA, F; MAIA, M; MATOS, C C; CALCADA, E; BARROS, A I R N; NUNES, F M (2011) Selenium content of Portuguese unifloral honeys. *Journal of Food Composition and Analysis* 24 (3): 351-355.
- 103. COX, N; HINKLE, R (2002) Infant botulism. American Family Physician 65 (7): 1388-1392.
- 104. CRANE, E (1975) History of honey, *In Crane*, E (ed.) *Honey, a comprehensive survey*, William Heinemann; London; pp 439-488.
- 105. CRANE, E (1983) The archaeology of beekeeping. Gerald Duckworth & Co. Ltd. London
- 106. CRANE, E (1999) The world history of beekeeping and honey hunting. Gerald Duckworth & Co Ltd London
- 107. CRANE, E; WALKER, P; DAY, R (1984) *Directory of important world honey sources*. International Bee Research Association London; 384 pp
- 108. CUSHNIE, T; LAMB, A (2005) Antimicrobial activity of flavonoids. *International Journal of Antimicrobial Agents* 26 (5): 343-356.

- 109. D'ARCY, B R (2005) Antioxidants in Australian Floral Honeys -Identification of health-enhancing nutrient components. RIRDC Publication No 05/040 (report): 1.
- 110. DAVIS, E A (1995) Functionality of sugars: physicochemical interactions in foods. *The American Journal of Clinical Nutrition* 62 (1 Suppl): 170-177.
- 111. DE BODT, G (1996) Les miels de rhododendrons. Les Carnets du CARI Abeilles et Cie (50): 10-12.
- 112. DE QUEIROZ PIMENTEL, R B; DA COSTA, C A; ALBUQUERQUE, P M; DUVOISIN JUNIOR, S (2013) Antimicrobial activity and rutin identification of honey produced by the stingless bee Melipona compressipes manaosensis and commercial honey. *BMC Complementary and Alternative Medicine* 13
- 113. DEIBERT, P; KOENIG, D; KLOOK, B; GROENEFELD, A; BERG, A (2009) Glycaemic and insulinaemic properties of some German honey varieties. *European journal of clinical nutrition* doi:10.1038/ejcn.2009.103: 1-3.
- 114. DEUTSCHE GESELLSCHAFT FÜR ERNÄHRUNG (2000) Referenzwerte für die Nährstoffzufuhr. Umschau/Braus Frankfurt am Main (1st edition. edition)
- 115. DEZMIREAN, G I; MARGHITAS, L A; BOBIS, O; DEZMIREAN, D S; BONTA, V; ERLER, S (2012) Botanical Origin Causes Changes in Nutritional Profile and Antioxidant Activity of Fermented Products Obtained from Honey. *Journal of agricultural and food chemistry* 60 (32): 8028-8035.
- 116. DINICOLANTONIO, J J; LUCAN, S C (2015) Is fructose malabsorption a cause of irritable bowel syndrome? *Medical hypotheses*, 85: 195-197.
- 117. DONER, L W (1977) The sugars of honey a review. *Journal of the Science of Food and Agriculture* 28: 443-456.
- 118. DUARTE, A W F; VASCONCELOS, M R D; DE MENEZES, A P D; DA SILVA, S C; ODA-SOUZA, M; LOPEZ, A M Q (2012) Composition and antioxidant activity of honey from Africanized and stingless bees in Alagoas (Brazil): a multivariate analysis. *Journal of Apicultural Research* 51 (1): 23-35.
- 119. DUDDUKURI, G R; KUMAR, P S; KUMAR, V B; ATHOTA, R R (1997) Immunosuppressive effect of honey on the induction of allergen-specific humoral antibody response in mice. *International Archives of Allergy and Immunology* 114 (4): 385-388.
- 120. DUSTMANN, J H (1971) Über die Katalaseaktivität in Bienenhonig aus der Tracht der Heidekrautgewächse (Ericacea). Z.Lebensm. Unters. Forsch. 145: 292-295.
- 121. DUSTMANN, J H (1972) Über den Einfluss des Lichtes auf den Peroxid-Wert (Inhibin) des Honigs. Z.Lebensm. Unters. Forsch. 148 (5): 263-268.
- 122. DUSTMANN, J H (1979) Antibacterial effect of honey. Apiacta 14: 7-11.
- 123. DUTAU, G; RANCE, F (2009) Honey and honey-product allergies. *Revue Francaise D Allergologie* 49 (6): S16-S22.
- 124. EARNEST, C; KREIDER, R; LUNDBERG, J; RASMJSSEN, C; COWAN, P; GREENWOOD, M; ALMADA, A (2000) Effects of pre-exercise carbohydrate feedings on glucose and insulin responses during and after resistance exercise. *Journal of Strength and Conditioning Research* 361: 361.
- 125. EARNEST, C; KREIDER, R; LUNDBERG, J; RASMJSSEN, C; COWAN, P; GREENWOOD, M; ALMADA, A (2000) Effects of pre-exercise carbohydrate feedings on glucose and insulin responses during and after resistance exercise. *J.Strength Cond.Res.* 361: 361.
- 126. EARNEST, C; LANCASTER, S; RASMUSSEN, C; KERSKICK, C; LUCIA, A; GREENWOOD, M; ALMADA, A; COWAND, P; KREIDER, R (2004) Low versus high glycemic index meals carbohydrate gel ingestion during simulated 64 km cycling time trial performance. *Journal of Strength and Conditioning Research* 18 (3): 466-472.

- 127. EDGAR, J A; ROEDER, E L; MOLYNEUX, R J (2002) Honey from plants containing pyrrolizidine alkaloids: A potential threat to health. *Journal of agricultural and food chemistry* 50 (10): 2719-2730.
- 128. EFFENDY, N M; MOHAMED, N; MUHAMMAD, N; MOHAMAD, I N; SHUID, A N (2012) The Effects of Tualang Honey on Bone Metabolism of Postmenopausal Women. *Evidence-based complementary and alternative medicine*
- 129. EL-KOTT, A; KANDEEL, A; SAYED, F; EL-AZIZ, A; RIBEA, H (2012) Anti-tumor Effects of Bee Honey on PCNA and P53 Expression in the Rat Hepatocarcinogenesis. *Int.J. Canc. Res.* 8: 130-139.
- 130. ELLIOTT, S S; KEIM, N L; STERN, J S; TEFF, K; HAVEL, P J (2002) Fructose, weight gain, and the insulin resistance syndrome. *The American Journal of Clinical Nutrition* 76: 911-922.
- 131. EREJUWA, O O; SULAIMAN, S A; AB WAHAB, M S (2014) Effects of Honey and Its Mechanisms of Action on the Development and Progression of Cancer. *Molecules* 19 (2): 2497-2522.
- 132. EREJUWA, O O; SULAIMAN, S A; AB WAHAB, M S; SIRAJUDEEN, K N S; SALLEH, M S M; GURTU, S (2011) Differential Responses to Blood Pressure and Oxidative Stress in Streptozotocin-Induced Diabetic Wistar-Kyoto Rats and Spontaneously Hypertensive Rats: Effects of Antioxidant (Honey) Treatment. *International Journal of Molecular Sciences* 12 (3): 1888-1907.
- 133. EREJUWA, O O; SULAIMAN, S A; AB WAHAB, M S (2012) Fructose Might Contribute to the Hypoglycemic Effect of Honey. *Molecules* 17 (2): 1900-1915.
- 134. EREJUWA, O O; SULAIMAN, S A; AB WAHAB, M S (2012) Honey: A Novel Antioxidant. *Molecules* 17 (4): 4400-4423.
- 135. ERGUDER, B I; KILICOGLU, S S; NAMUSLU, M; KILICOGLU, B; DEVRIM, E; KISMET, K; DURAK, I (2008) Honey prevents hepatic damage induced by obstruction of the common bile duct 2. World Journal of Gastroenterology 14 (23): 3729-3732.
- 136. ESCUREDO, O; MIGUEZ, M; FERNANDEZ-GONZALEZ, M; CARMEN SEIJO, M (2013) Nutritional value and antioxidant activity of honeys produced in a European Atlantic area. *Food Chemistry* 138 (2-3): 851-856.
- 137. ESTEVINHO, L; PEREIRA, A P; MOREIRA, L; DIAS, L G; PEREIRA, E (2008) Antioxidant and antimicrobial effects of phenolic compounds extracts of Northeast Portugal honey. *Food and Chemical Toxicology* 46 (12): 3774-3779.
- 138. EUROPEAN COMMISSION (2002) Honey and microbiological hazards. Report European Commission of Health & Consumer Protection Directorate-General: 1-40.
- 139. EUROPEAN COMMISSION (2002) Honey and microbiological hazards. Report European Commission of Health & Consumer Protection Directorate-General: 1-40.
- 140. EUROPEAN PARLIAMENT AND COUNCIL (2007) REGULATION (EC) No 1924/2006 OF THE EUROPEAN PARLIAMENT AND OF THE COUNCIL of 20 December 2006 on nutrition and health claims made on foods. *Official Journal of the European Union* L 404: L 12-3-L 12/17.
- 141. FAHEY, J W; STEPHENSON, K K (2002) Pinostrobin from honey and Thai ginger (Boesenbergia pandurata): A potent flavonoid inducer of mammalian phase 2 chemoprotective and antioxidant enzymes. *Journal of agricultural and food chemistry* 50 (25): 7472-7476.
- 142. FAUZI, A N; NORAZMI, M N; YAACOB, N S (2011) Tualang honey induces apoptosis and disrupts the mitochondrial membrane potential of human breast and cervical cancer cell lines. *Food and Chemical Toxicology* 49 (4): 871-878.
- 143. FERNANDEZ-CABEZUDO, M J; EL-KHARRAG, R; TORAB, F; BASHIR, G; GEORGE, J A; EL-TAJI, H; AL-RAMADI, B K (2013) Intravenous Administration of Manuka Honey Inhibits Tumor Growth and Improves Host Survival When Used in Combination with Chemotherapy in a Melanoma Mouse Model. *Plos One* 8 (2)

- 144. FERREIRA, I C F R; AIRES, E; BARREIRA, J C M; ESTEVINHO, L M (2009) Antioxidant activity of Portuguese honey samples: Different contributions of the entire honey and phenolic extract. *Food Chemistry* 114 (4): 1438-1443.
- 145. FOSTER-POWELL, K; HOLT, S H A; BRAND-MILLER, J C (2002) International table of glycemic index and glycemic load values: 2002. *The American Journal of Clinical Nutrition* 76: 5-56.
- 146. FRANKEL, S; ROBINSON, G E; BERENBAUM, M R (1998) Antioxidant capacity and correlated characteristics of 14 unifloral honeys. *Journal of Apicultural Research* 37 (1): 27-31.
- 147. FRAUENFELDER, R A (1921) *Der Honig als Genuss-, Nähr- und Kräftigungsmittel.* Buchdruckerei A. Umiker Biel-Madretsch; 32 pp
- 148. FUKUDA, M; KOBAYASHI1, K; HIRONO1, Y; MIYAGAWA1, M; ISHIDA1, T; EJIOGU, E; SAWAI, M; PINKERTON, K; TAKEUCHI1, M (2009) Jungle Honey Enhances Immune Function and Antitumor Activity. *eCam* doi:10.1093/ecam/nen086
- 149. GALAL, R M; ZAKI, H F; EL-NASR, M M; AGHA, A M (2012) Potential Protective Effect of Honey Against Paracetamol-induced Hepatotoxicity. *Archives of Iranian Medicine* 15 (11): 674-680.
- 150. GAUTAM, I (2014) Antibacterial activity and elemental spectrum of Nepali honey from different bee species.
 University of Natural Resources and Applied Sciences Vienna Vienna; pp. 215pp.
- 151. GHASHM, A A; OTHMAN, N H; KHATTAK, M N; ISMAIL, N M; SAINI, R (2010) Antiproliferative effect of Tualang honey on oral squamous cell carcinoma and osteosarcoma cell lines. *BMC Complementary and Alternative Medicine* 10
- 152. GHELDOF, N; ENGESETH, N J (2002) Antioxidant capacity of honeys from various floral sources based on the determination of oxygen radical absorbance capacity and inhibition of in vitro lipoprotein oxidation in human serum samples. *Journal of agricultural and food chemistry* 50 (10): 3050-3055.
- 153. GHELDOF, N; WANG, X H; ENGESETH, N J (2002) Identification and quantification of antioxidant components of honeys from various floral sources. *Journal of agricultural and food chemistry* 50 (21): 5870-5877.
- 154. GHELDOF, N; WANG, X H; ENGESETH, N J (2003) Buckwheat honey increases serum antioxidant capacity in humans. *Journal of agricultural and food chemistry* 51 (5): 1500-1505.
- 155. GONNET, M; LAVIE, P (1960) Influence du chauffage sur le facteur antibiotique présent dans les miels. Annales de l'Abeille 3 (4): 349-364.
- 156. GRIBEL', N V; PASHINSKII, V G (1990) [The antitumor properties of honey]. *Voprosy Onkologii* 36 (6): 704-709.
- 157. GROENEVELD, M (2004) Die Bedeutung von Honig in der Ernährung unter spezieller Berücksichtigung seiner Anwendenungsgebiete in der Volksmedizin und seiner Wirkungen auf Fettstoffwechselparameter.: 1-37.
- 158. GUERRINI, A; BRUNI, R; MAIETTI, S; POLI, F; ROSSI, D; PAGANETTO, G; MUZZOLI, M; SCALVENZI, L; SACCHETTI, G (2009) Ecuadorian stingless bee (Meliponinae) honey: A chemical and functional profile of an ancient health product. *Food Chemistry* 114 (4): 1413-1420.
- 159. HANAA, M; SHAYMAA, M (20111) Enhancement of the antitumor effect of honey and some of its extracts using adiponectin hormone. *Austr.J.Bas.Appl.Sci* 5: 100-108.
- 160. HARON, M; RAHMAN; SULAIMAN, S; MOHAMED, M (2014) Tualang honey ameliorates restraint stress-induced impaired pregnancy outcomes in rats. *Eur.J.Integr.Med.*: 657-663.
- 161. HASHEMIPOUR, M A; TAVAKOLINEGHAD, Z; ARABZADEH, S A M; IRANMANESH, Z; NASSAB, S A H G (2014) Antiviral Activities of Honey, Royal Jelly, and Acyclovir Against HSV-1. *Wounds-A Compendium of Clinical Research and Practice* 26 (2): 47-54.

- 162. HASSAN, M; MABROUK, G; SHEHATA, H; ABOELHUSSEIN, M (2012) Antineoplastic Effects of Bee Honey and Nigella sativa on Hepatocellular Carcinoma Cells. *Integr. Canc. Ther.* 11: 354-363.
- 163. HEGAZI, A; EL-HADY, F K A (2007) Influence of Honey on the Supression of Human Low Density Lipoprotein (LDL) Peroxidation (In vitro). *eCam*: 1-9.
- 164. HEITKAMP, K (1984) Pro und kontra Honig Sind Aussagen zur Wirkung des Honigs "wissenschaftlich hinreichend gesichert"? *Schriften zur Oecotrophologie*: 1-60.
- 165. HELBLING, A; PETER, C; BERCHTOLD, E; BOGDANOV, S; MÜLLER, U (1992) Allergy to honey: Relation to pollen and honey bee allergy. ÿÿ 47: 41-49.
- 166. HOLT, S; JOHNSON, K; RYAN, J; CATCHPOLE, O; ZHANG, S; MITCHELL, K A (2012) New Zealand Kanuka Honey Has High Levels of Methylglyoxal and Antimicrobial Activity. *Journal of Alternative and Complementary Medicine* 18 (3): 203-204.
- 167. HÜBNER, B (1958) Säuglingsernährung mit Honigmilch (Nektar-Mil). *MMW, Münchener medizinische Wochenschrift* 100 (8): 311-313.
- 168. HUSSEIN, S Z; YUSOFF, K M; MAKPOL, S; YUSOF, Y A M (2013) Gelam Honey Attenuates Carrageenan-Induced Rat Paw Inflammation via NF-kappa B Pathway. *Plos One* 8 (8)
- 169. HUTTUNEN, S; RIIHINEN.K.; KAUHANEN, J; TIKKANEN, C (2012) Antimicrobial activity of different Finnish monoforal honeys against human pathogenic bacteria. *Acta Pathologica, Microbiologica et Immunologica Scandinavica* 121: 827-834.
- 170. INOUE, K; MURAYARNA, S; SESHIMO, F; TAKEBA, K; YOSHIMURA, Y; NAKAZAWA, H (2005) Identification of phenolic compound in manuka honey as specific superoxide anion radical scavenger using electron spin resonance (ESR) and liquid chromatography with coulometric array detection.

 *Journal of the Science of Food and Agriculture 85 (5): 872-878.
- 171. IRISH, J; BLAIR, S; CARTER, D (2011) The Antibacterial Activity of Honey Derived from Australian Flora. *Plos One* 6 (3): e18229.
- 172. IRISH, J; CARTER, D A; BLAIR, S E; HEARD, T A (2008) Antibacterial activity of honey from the Australian stingless bee Trigona carbonaria 37. International Journal of Antimicrobial Agents 32 (1): 89-90.
- 173. ISCHAYEK, J I; KERN, M (2006) US honeys varying in glucose and fructose content elicit similar glycemic indexes. *Journal of the American Dietetic Association* 106 (8): 1260-1262.
- 174. ISIDOROV, V A; CZYZEWSKA, U; JANKOWSKA, E; BAKIER, S (2011) Determination of royal jelly acids in honey. *Food Chemistry* 124 (1): 387-391.
- 175. ISLAM, M N; KHALIL, M I; ISLAM, M A; GAN, S H (2014) Toxic compounds in honey. *Journal of Applied Toxicology* 34 (7): 733-742.
- 176. JAGANATHAN, S; MANDAL, M (2009) Honey Constituents and their apoptotic effect in colon cancer cells. JAAS 1: 29-36.
- 177. JAGANATHAN, S K; MANDAL, M (2010) Involvement of non-protein thiols, mitochondrial dysfunction, reactive oxygen species and p53 in honey-induced apoptosis. *Investigational New Drugs* 28 (5): 624-633.
- 178. JAGANATHAN, S K; MONDHE, D; WANI, Z A; PAL, H C; MANDAL, M (2010) Effect of Honey and Eugenol on Ehrlich Ascites and Solid Carcinoma. *Journal of Biomedicine and Biotechnology*
- 179. JENKINS, D; KENDALL, C; AUGUSTIN, L; FRANCESCHI, S; HAMIDI, M; MARCHIE, A; JENKINS, A; AXELSEN, M (2002) Glycemic index: overview of implications in health and disease. *The American Journal of Clinical Nutrition* 76: 266S-273S.

- 180. JONES, R (2001) Honey and healing through the ages, *In* Munn, P; Jones, R (eds) *Honey and healing*, International Bee Research Association IBRA; Cardiff, GB; pp 1-4.
- 181. JUBRI, Z; NARAYANAN, K; KARIM, N; NGAH, W (2012) Antiproliferative Activity and Apoptosis Induction by Gelam Honey on Liver Cancer Cell Line. *Int.J.Appl.Sci.Techn.* 2: 135-141.
- 182. JUBRI, Z; RAHIM, N B A; AAN, G J (2013) Manuka honey protects middle-aged rats from oxidative damage. *Clinics* 68 (11): 1446-1454.
- 183. KACANIOVA, M; FATRCOVA-SRAMKOVA, K; NOZKOVA, J; MELICH, M; KADASI-HORAKOVA, M; KNAZOVICKA, V; FELSOCIOVA, S; KUNOVA, S; MARIASSYOVA, M (2011) Antiradical activity of natural honeys and antifungal effect against Penicillium genera. *Journal of Environmental Science and Health Part B-Pesticides Food Contaminants and Agricultural Wastes* 46 (1): 92-96.
- 184. KADIR, E A; SULAIMAN, S A; YAHYA, N K; OTHMAN, N H (2013) Inhibitory Effects of Tualang Honey on Experimental Breast Cancer in Rats: A Preliminary Study. *Asian Pacific Journal of Cancer Prevention* 14 (4): 2249-2254.
- 185. KAJIWARA, S; GANDHI, H; USTUNOL, Z (2002) Effect of honey on the growth of and acid production by human intestinal Bifidobacterium spp.: An in vitro comparison with commercial oligosaccharides and inulin. *Journal of Food Protection* 65 (1): 214-218.
- 186. KAMARULZAIDI, M A; YUSOFF, M Z M; MOHAMED, A M; ADLI, D S H (2016) Tualang honey consumption enhanced hippocampal pyramidal count and spatial memory performance of adult male rats. *Sains Malaysiana* 45: 215-220.
- 187. KASSIM, M; MANSOR, M; AL-ABD, N; YUSOFF, K M (2012) Gelam Honey Has a Protective Effect against Lipopolysaccharide (LPS)-Induced Organ Failure. *International Journal of Molecular Sciences* 13 (5): 6370-6381.
- 188. KATIRAEE, F; MAHMODI, R; MARDANI, K; BABAEI, E (2014) Antifungal Activity of Iranian Honeybee Honey Against Candida, Aspergillus Species and Trichophyton Rubrum. *Journal of Food Processing and Preservation* 38 (5): 2078-2082.
- 189. KATO, Y; FUJINAKA, R; ISHISAKA, A; NITTA, Y; KITAMOTO, N; TAKIMOTO, Y (2014) Plausible Authentication of Manuka Honey and Related Products by Measuring Leptosperin with Methyl Syringate. *Journal of agricultural and food chemistry* 62 (27): 6400-6407.
- 190. KATSILAMBROS, N L; PHILIPPIDES, P; TOULIATOU, A; GEORGAKOPOULOS, K; KOFOTZOULI, L; FRANGAKI, D; SISKOUDIS, P; MARANGOS, M; SFIKAKIS, P (1988) Metabolic effects of honey (alone or combined with other foods) in type II diabetics. *Acta diabetologica latina* 25 (3): 197-203.
- 191. KENJERIC, D; MANDIC, M L; PRIMORAC, L; BUBALO, D; PERL, A (2007) Flavonoid profile of *Robinia* hoenys produced in Croatia. *Food Chemistry*: in press.
- 192. KHALIL, M I; TANVIR, E; AFROZ, R; SULAIMAN, S A; GAN, S H (2015) Cardioprotective effects of tualang honey: Amelioration of cholesterol and cardiac enzymes levels. *Biomed Research International* DOI 10.1155/2015/286051
- 193. KHUJE, P (2016) Honey in warm water: An ideal prescription for weight loss. *International Journal of Scientific Reseach* 5: 496-498.
- 194. KILICOGLU, B; GENCAY, C; KISMET, K; SERIN KILICOGLU, S; ERGUDER, I; SUNAY, A E; AKKUS, M A (2008) The ultrastructural research of liver in experimental obstructive jaundice and effect of honey. *American journal of surgery* 195: 249-256.
- 195. KIRNPAUL-KAUR, B S; TSE TAN, H; BOUKRAA, L; HUA GAN, S (2011) Different Solid Phase Extraction Fractions of Tualang (Koompassia excelsa) Honey Demonstrated Diverse Antibacterial Properties Against Wound and Enteric Bacteria. *JAAS*: 59-65.

- 196. KIRNPAUL-KAUR, B S; TSE TAN, H; BOUKRAA, L; HUA GAN, S (2011) Different Solid Phase Extraction Fractions of Tualang (Koompassia excelsa) Honey Demonstrated Diverse Antibacterial Properties Against Wound and Enteric Bacteria. *JAAS*: 59-65.
- 197. KISHORE, R K; HALIM, A S; SYAZANA, M S N; SIRAJUDEEN, K N S (2011) Tualang honey has higher phenolic content and greater radical scavenging activity compared with other honey sources. *NUTRITION RESEARCH* 31 (4): 322-325.
- 198. KOC, A N; SILICI, S; ERCAL, B D; KASAP, F; HORMET-OZ, H T; MAVUS-BULDU, H (2009) Antifungal Activity of Turkish Honey against Candida spp. and Trichosporon spp: an in vitro evaluation. *Medical Mycology* 47 (7): 707-712.
- 199. KORKMAZ, A; KOLANKAYA, D (2009) Anzer honey prevents N-ethylmaleimide-induced liver damage in rats. *Experimental and toxicologic pathology* 61 (4): 333-337.
- 200. KREIDER, R (2001) Honey and sports nutrition: Report for the American Honey Board. published on line (4)
- 201. KREIDER, R (2001) Researches discover honey is good for muscles (Clinical Innovations) (Brief Article). Assoc.Perioperat.Regist.Nurses J. (10)
- 202. KREIDER, R; RASMUSSEN, C; LUNDBERG, J; COWAN, P; GREENWOOD, M; EARNEST, C; ALMADA, A (2000) Effects of ingesting carbohydrate gels on glucose, insulin and perception of hypoglycemia. *FASEB Journal* (14): A490.
- 203. KREIDER, R; RASMUSSEN, C; LUNDBERG, J; COWAN, P; GREENWOOD, M; EARNEST, C; ALMADA, A (2000) Effects of ingesting carbohydrate gels on glucose, insulin and perception of hypoglycemia. *FASEB Journal* (14): A490.
- 204. KREIDER, R; RASMUSSEN, C; LUNDBERG, J; COWAN, P; GREENWOOD, M; EARNEST, C; ALMADA, A (2000) Effects of ingesting carbohydrate gels on glucose, insulin and perception of hypoglycemia. *FASEB Journal* (14): A490.
- 205. KREIDER, R B; RASMUSSEN, C J; LANCASTER, S L; KERKSICK, C; GREENWOOD, M (2002) Honey: An alternative sports gel. *Strength Conditioning J.* 24: 50-51.
- 206. KUCUK, M; KOLAYLI, S; KARAOGLU, S; ULUSOY, E; BALTACI, C; CANDAN, F (2007) Biological activities and chemical composition of three honeys of different types from Anatolia. *Food Chemistry* 100 (2): 526-534.
- 207. KUMAZAWA, S; OKUYAMA, Y; MURASE, M; AHN, M R; NAKAMURA, J; TATEFUJI, T (2012) Antioxidant Activity in Honeys of Various Floral Origins: Isolation and Identification of Antioxidants in Peppermint Honey. *Food Science and Technology Research* 18 (5): 679-685.
- 208. KWAKMAN, P H S; TE VELDE, A; DE BOER, L; SPEIJER, D; VANDENBROUCKE-GRAULS, C M J E; ZAAT, S A J (2010) How honey kills bacteria. *The FASEB journal* doi: 10.1096/fj.09-150789
- 209. KWAKMAN, P H S; TE VELDE, A; DE BOER, L; VANDENBROUCKE-GRAULS, C M J E (2011) Two Major Medicinal Honeys Have Different Mechanisms of Bactericidal Activity. *Plos One* 6 (3): e17709.
- 210. KWAPONG, P; ILECHIE, A; KUSI, R (2013) Comparative antibacterial activity of stingless bee honey and standard antibiotics against common eye pathogens. *J.Microbiol.Biotetechn.Res.* 3: 9-15.
- 211. LADAS, S D; HARITOS, D N; RAPTIS, S A (1995) Honey may have a laxative effect on normal subjects because of incomplete fructose absorbtion. *The American Journal of Clinical Nutrition* 62 (6): 1212-1215.
- 212. LADAS, S D; RAPTIS, S A (1999) Honey, fructose absorption, and the laxative effect. *Nutrition* 15 (7-8): 591-592.
- 213. LARSON-MEYER; D; MCHUGH, P (2010) Effect of honey vs sucrose on appetite, appetite-regulating hormones. *J Am Coll Nutr* 29: 482-493.

- 214. LAVIE, P; GRASSÉ, P P (1963) Sur l'identification des substances antibactériennes présentes dans le miel. Comptes rendus des Séances de l'Academie des Sciences 256: 1858-1860.
- 215. LEE, C Y (1996) Substitution of honey for sulfur dioxide in grape juice processing. *American Bee Journal* 136 (12): 872-873.
- 216. LEE, C Y; SMITH, N L; UNDERWOOD, B A; MORSE, R A (1990) Honey protein from different bee species in relation to apple juice clarification activity. *American Bee Journal* 130: 478-479.
- 217. LEE, H; CHUREY, J J; WOROBO, R W (2008) Purification and structural characterization of bacillomycin F produced by a bacterial honey isolate active against Byssochlamys fulva H25 116 77722. JOURNAL OF APPLIED MICROBIOLOGY 105 (3): 663-673.
- 218. LEE, H J; CHUREY, J J; WOROBO, R W (2008) Antimicrobial activity of bacterial isolates from different floral sources of honey
 22
 77723. International Journal of Food Microbiology 126 (1-2): 240-244.
- 219. LEON-RUIZ, V; GONZALEZ-PORTO, A V; AL-HABSI, N; VERA, S; SAN ANDRES, M P; JAUREGI, P (2013) Antioxidant, antibacterial and ACE-inhibitory activity of four monofloral honeys in relation to their chemical composition. *Food & Function* 4 (11): 1617-1624.
- 220. LEONG, A G; HERST, P M; HARPER, J L (2012) Indigenous New Zealand honeys exhibit multiple antiinflammatory activities. *Innate Immunity* 18 (3): 459-466.
- 221. LEUTHOLZ, B; KREIDER, R (2001) Optimising nutrition of exercise and sport, *In* Wilson, T; Temple, N (eds) Humana Press; Totowa, NJ; pp 207-235.
- 222. LIBERATO, M D T C; DE MORAIS, S M; SIQUEIRA, S M C; DE MENEZES, J E S A; RAMOS, D N; MACHADO, L K A; MAGALHAES, I L (2011) Phenolic Content and Antioxidant and Antiacetylcholinesterase Properties of Honeys from Different Floral Origins. *Journal of Medicinal Food* 14 (6): 658-663.
- 223. LIU, J R; YE, Y L; LIN, T Y; WANG, Y W; PENG, C C (2013) Effect of floral sources on the antioxidant, antimicrobial, and anti-inflammatory activities of honeys in Taiwan. *Food Chemistry* 139 (1-4): 938-943.
- 224. LIU, S M; MANSON J.E; STAMPFER M.J.; HOLMES M.D; HU F.B.; HANKINSON S.E; WILLETT W.C (2001) Dietary glycemic load assessed by food-frequency questionnaire in relation to plasma high-density-lipoprotein cholesterol and fasting plasma triacylglycerols in postmenopausal women. *The American Journal of Clinical Nutrition* 73: 560-566.
- 225. LUCAN, M; SLACANAC, V; HARDI, J; MASTANJEVIC, K; BABIC, J; KRSTANOVIC, V; JUKIC, M (2009) Inhibitory effect of honey-sweetened goat and cow milk fermented with Bifidobacterium lactis Bb-12 on the growth of Listeria monocytogenes. *Mljekarstvo* 59 (2): 96-106.
- 226. LUDWIG, D (2000) Dietary Glycemic Index and Obesity. The Journal of nutrition 130: 280S-283S.
- 227. LUDYANSKII, E A (1994) Apiterapia. Vologda, Russia; Poligrafist; 460 pp
- 228. MADDOCKS, S E; JENKINS, R E (2013) Honey: a sweet solution to the growing problem of antimicrobial resistance? *Future Microbiology* 8 (11): 1419-1429.
- 229. MADEJCZYK, M; BARALKIEWICZ, D (2008) Characterisation of honey from different areas of Poland by their physico-chemical parametres and trace elements. *Proceedings of Ecopole* 2007, *Vol* 2 2 (1): 59-63.
- 230. MADEO, M; GUGLIELMETTI, S; SPERANZA, G; LOZZIA, G C; GIORGI, A (2009) Evaluation of phenolic composition and a biological activity of honey. *Planta medica* 75 (9): 1053.

- 231. MAHANEEM, M; SULAIMAN, S; JAAFAR, H; SIRAJUDEEN, K; ISMAIL, Z; ISLAM, M (2011) Effect of Honey on Testicular Functions in Rats Exposed to Cigarette Smoke. *JAAS* 3: 12-17.
- 232. MAJTAN, J (2014) Honey: an immunomodulator in wound healing. *Wound Repair and Regeneration*, 22: 187-192.
- 233. MAJTAN, J; MAJTANOVA, L; BOHOVA, J; MAJTAN, V (2011) Honeydew Honey as a Potent Antibacterial Agent in Eradication of Multi-drug Resistant Stenotrophomonas maltophilia Isolates from Cancer Patients. *Phytotherapy Research* 25 (4): 584-587.
- 234. MAKEDOU, K; ILIADIS, S; KARA, E; GOGOU, M; FESLIKIDIS, T; PAPAGEORGIOU, G (2012) Honey and its protective role against oxidation of human low density lipoproteins and total serum lipoproteins. *Hippokratia* 16 (3): 287.
- 235. MANDAL, D; MANDAL, S (2011) Honey: its medicinal property and antibacterial activity. doi:10.1016/S2221-1691(11)60016-6: 154-160.
- 236. MARGHITAS, L; DEZMIREAN, D; MOISE, A; BOBIS, O; LASLO, L; BOGDANOV, S (2009) Physicochemical and bioactive properties of different floral origin honeys from Romania. *Food Chemistry* 112 (4): 863-867.
- 237. MÅRTENSSON, A E A (2016) Effects of a honeybee lactic acid bacterial microbiome on human nasal symptoms, commensals, and biomarkers. *International Forum of Allergy & Rhinology* 6: 956-963.
- 238. MAVRIC, E; WITTMANN, S; BARTH, G; HENLE, T (2008) Identification and quantification of methylglyoxal as the dominant antibacterial constituent of Manuka (Leptospermum scoparium) honeys from New Zealand. *Molecular Nutrition & Food Research* 52 (4): 483-489.
- 239. MCKIBBEN, J; ENGESETH, N J (2002) Honey as a protective agent against lipid oxidation in ground turkey. *Journal of agricultural and food chemistry* 50 (3): 592-595.
- 240. MCLELLAN, M R; KIME, R W; LEE, C Y; LONG, T M (1995) Effect of honey as an antibrowning agent in light raisin processing. *Journal of Food Processing and Preservation* 19: 1-8.
- 241. MCLOONE, P; WARNOCK, M; FYFE, L (2016) Honey: an immunomodulatory agent for disorders of the skin. *Food and Agricultural Immunology* 27: 338-349.
- 242. MCLOONE, P W M & F L 2 (2017) Honey: A realistic antimicrobial for disorders of the ski. *Journal of Microbiology, Immunology and Infection* 2: 161-167.
- 243. MCMASTER, P; PIPER, S; SCHELL, D; GILLIS, J; CHONG, A (2000) A taste of honey. *Journal of Paediatrics and Child Health* 36 (6): 596-597.
- 244. MERCES, M; PERALTA, E; UETANABARO, A P; LUCCHESE, A (2014) Antimicrobial activity of honey from ? ve species of Brazilian stingless bees. *Ciência Rural, Santa Maria* 43: 672-675.
- 245. MERCES, M D; PERALTA, E D; TROVATTI UETANABARO, A P; LUCCHESE, A M (2013)
 Antimicrobial activity of honey from five species of Brazilian stingless bees. *Ciencia Rural* 43 (4): 672-675.
- 246. MESAIK, M A; AZIM, M K; MOHIUDDIN, S (2008) Honey modulates oxidative burst of professional phagocytes. *Phytotherapy Research* 22 (10): 1404-1408.
- 247. MICHAIL, K; MATZI, V; MAIER, A; HERWIG, R; GREILBERGER, J; H.JUAN, H; KUNERT, O; R.WINTERSTEIGER, R (2007) Hydroxymethylfurfural: an enemy or a friendly xenobiotic? A bioanalytical approach. *Analytical and Bioanalytical Chemistry* 387: 2801-2814.
- 248. MOHAMED, M; SULAIMAN, S A; JAAFAR, H; SIRAJUDEEN, K N S (2011) Antioxidant Protective Effect of Honey in Cigarette Smoke-Induced Testicular Damage in Rats. *International Journal of Molecular Sciences* 12 (9): 5508-5521.

- 249. MOHD, I Z; KAMARUDDIN, M Y; MOHD, Y M (2015) Antibacterial activity of selected Malaysian honey. BMC-CAM 13: 1-10.
- 250. MOLAN, P (1999) Why honey is effective as a medicine. 1. Its use in modern medicine. 2. The scientific explanation of its effects 1907. *Bee World* 80; 82 (2; 1): 79-92.
- 251. MOLAN, P C (1992) The antibacterial activity of honey. 1. The nature of the antibacterial activity. *Bee World* 73 (1): 5-28.
- 252. MOLAN, P C (1992) The antibacterial activity of honey. 2. Variation in the potency of the antibacterial activity. *Bee World* 73 (2): 59-76.
- 253. MOLAN, P C (1992) The antimicrobial activity of honey 1. The nature of antibacterial activity. *Bee World* 73 (1): 5-28.
- 254. MOLAN, P C (1997) Honey as an antimicrobial agent, *In Mizrahi*, A; Lensky, Y (eds) *Bee Products.Properties, Applications, and Apitherapy, Symposium Tel Aviv*: pp 27-37.
- 255. MOLAN, P C (2001) Why honey is effective as a medicine 2. The scientific explanation of its effects. *Bee World* 82 (1): 22-40.
- 256. MOLAN, P C; SMITH, I M; REID, G M (1988) A comparison of the antibacterial activities of some New Zealand honeys. *Journal of Apicultural Research* 27 (4): 252-256.
- 257. MOMMSEN, H (1957) Honig statt Zucker in der Ernährung des Säuglings. *Sonderdruck Deutsche Hebammen-Zeitschrift* 9 (1): 10-12.
- 258. MONIRUZZAMAN, M; SULAIMAN, S A; KHALIL, M I; GAN, S H (2013) Evaluation of physicochemical and antioxidant properties of sourwood and other Malaysian honeys: a comparison with manuka honey. *Chemistry Central Journal* 7
- 259. MONTENEGRO, G; SALAS, F; PENA, R C; PIZARRO, R (2009) Antibacterial and antifungic activity of the unifloral honeys of Quillaja saponaria, an endemic Chilean species. *Phyton-International Journal of Experimental Botany* 78: 141-146.
- 260. MORALES, P; ISABEL HAZA, A (2013) Antiproliferative and apoptotic effects of spanish honeys. *Pharmacognosy Magazine* 9 (35): 231-237.
- 261. MOSKWA, J; BORAWSKA, M H; MARKIEWICZ-ZUKOWSKA, R; PUSCION-JAKUBIK, A; NALIWAJKO, S K; SOCHA, K; SOROCZYNSKA, J (2014) Polish Natural Bee Honeys Are Anti-Proliferative and Anti-Metastatic Agents in Human Glioblastoma multiforme U87MG Cell Line. *Plos One* 9 (3)
- 262. MÜLLER, L (1956) Der Bienenhonig in der Säuglingsernährung bei Berücksichtigung einer neuen Fertignahrung. *Medizinische Monatsschrift* 10 (11): 729-732.
- 263. MÜLLER-BUNKE, H; HÖCK, A; SCHÖNTUBE, M; NOACK, R (2000) Säuglingsbotulismus. *Monatsschrift für Kinderheilkunde* 3: 242-245.
- 264. MUNDO, M A; PADILLA-ZAKOUR, O I; WOROBO, R W (2004) Growth inhibition of foodborne pathogens and food spoilage organisms by select raw honeys. *International Journal of Food Microbiology* 97: 1-8.
- 265. MÜNSTEDT, K; BÖHME, M; HAUENSCHILD, A; HRGOVIC, I (2011) Consumption of rapeseed honey leads to higher serum fructose levels compared with analogue glucose/fructose solutions. *European journal of clinical nutrition* 65: 77-80.
- 266. MÜNSTEDT, K; SHEYBANI, B; HAUENSCHILD, A; BRÜGGMANN, D; BRETZEL, R; WINTER, D (2008) Effects of Basswood Honey, Honey-Comparable Glucose-Fructose Solution, and Oral Glucose Tolerance Test Solution on Serum Insulin, Glucose, and C-Peptide Concentrations in Healthy Subjects. *J Med Food* 11: 424-428.

- 267. MURILLO, A Z; ARÉVALO, F E; JÁUREGUI, E P (2016) Diet low in fermentable oligosaccharides, disaccharides, monosaccharides and polyols (FODMAPs) in the treatment of irritable bowel syndrome: Indications and design. *Endocrinología y Nutrición (English Edition)*, 63: 132-138.
- 268. MUROSAKI, S; MUROYAMA, K; YAMAMOTO, Y; LIU, T; YOSHIKAI, Y (2002) Nigerooligosacharides augments natural killer activity of hepatic mononuclear cells in mice (Preliminary study / report). *International immunopharmacology* 2: 151-159.
- 269. NAGAI, T; INOUE, R; KANAMORI, N; SUZUKI, N; NAGASHIMA, T (2006) Characterization of honey from different floral sources. Its functional properties and effects of honey species on storage of meat. *Food Chemistry* 15 (2): 256-262.
- 270. NASIR, N A M; HALIM, A S; SINGH, K K B; DORAI, A A; HANEEF, M N M (2010) Antibacterial properties of tualang honey and its effect in burn wound management: a comparative study. *BMC Complementary and Alternative Medicine* 10
- 271. NIKAEIN, D; KHOSRAVI, A R; MOOSAVI, Z; SHOKRI, H; ERFANMANESH, A; GHORBANI-CHOBOGHLO, H; BAGHERI, H (2014) Effect of honey as an immunomodulator against invasive aspergillosis in BALB/c mice. *Journal of Apicultural Research* 53 (1): 84-90.
- 272. O'SULLIVAN, A M; O'CALLAGHAN, Y C; O'CONNOR, T R; O'BRIEN, N M (2013) Comparison of the Antioxidant Activity of Commercial Honeys, Before and After In-Vitro Digestion. *Polish Journal of Food and Nutrition Sciences* 63 (3): 167-171.
- 273. OLOFSSON, T C; VASQUEZ, A (2008) Detection and identification of a novel lactic acid bacterial flora within the honey stomach of the honeybee Apis mellifera. *Current Microbiology* 57 (4): 356-363.
- 274. OLOFSSON, T E A (2014) "Lactic acid bacterial symbionts in honeybees—an unknown key to honey's antimicrobial and therapeutic activities. *International Wound Journal* 13: 668-679.
- 275. ORSOLIC, N (2009) Honey and Cancer. JAAS 1 (4): 93-103.
- ORSOLIC, N; BASIC, I (2004) Honey as a cancer-preventive agent. Periodicum Biologorum 106 (4): 397-401.
- 277. ORSOLIC, N; KNEZEVIC, A; SVER, L; TERZIC, S; HACKENBERGER, B K; BASIC, I (2003) Influence of honey bee products on transplantable murine tumours. *Veterinary and Comparative Oncology* 1 (4): 216-226.
- 278. ORSOLIC, N; KNEZEVIC, A H; SVER, L; TERZIC, S; HECKENBERGER, B K; BASIC, I (2003) Influence of honey bee products on transplantable murine tumours. *Vet.Comp.Oncology* 1 (4): 216-226.
- 279. OSZMIANSKI, J; LEE, C Y (1990) Inhibition of polyphenol oxidase activity and browning by honey. *Journal of agricultural and food chemistry* 38: 1892-1895.
- 280. OWOYELE, B V; OLADEJO, R O; AJOMALE, K; AHMED, R O; MUSTAPHA, A (2014) Analgesic and anti-inflammatory effects of honey: the involvement of autonomic receptors. *Metabolic Brain Disease* 29 (1): 167-173.
- 281. PARADA, J S J L C P & M N (2016) Phenolic Content of Honey Reduces in Vitro Starch Digestibility. *Czech Journal of Food Science*, 34: 217-223.
- 282. PEREIRA, C; BARREIRA; J CALHELHA; R LOPES, M; QUEIROZ, M; VILAS-BOAS, M; BARROSA L; FERREIRA I (2015) Is honey able to potentiate the antioxidant and cytotoxic properties of medicinal plants consumed as infusions for hepatoprotective effects? *Food & Function* DOI: 10.1039/C4FO01206B
- 283. PEREZ, R A; IGLESIAS, M T; PUEYO, E; GONZALEZ, M; DE LORENZO, C (2007) Amino acid composition and antioxidant capacity of Spanish honeys. *Journal of agricultural and food chemistry* 55 (2): 360-365.

- 284. PERNA, A; INTAGLIETTA, I; SIMONETTI, A; GAMBACORTA, E (2013) A comparative study on phenolic profile, vitamin C content and antioxidant activity of Italian honeys of different botanical origin. *International Journal of Food Science and Technology* 48 (9): 1899-1908.
- 285. PERSANO ODDO, L; PIANA, L; BOGDANOV, S; BENTABOL, A; GOTSIU, P; KERKVLIET, J; MARTIN, P; MORLOT, M; VALBUENA, A O; RUOFF, K; VON DER OHE, K (2004) Botanical species giving unifloral honey in Europe. *Apidologie* 35 (special issue): 82-93.
- 286. PERSANO ODDO, L; PIRO, R (2004) Main European unifloral honeys: descriptive sheets. *Apidologie* 35 (special issue): S38-S81.
- 287. PICHICHERO, E; CANUTI, L; CANINI, A (2009) Characterisation of the phenolic and flavonoid fractions and antioxidant power of Italian honeys of different botanical origin. *Journal of the Science of Food and Agriculture* 89 (4): 609-616.
- 288. PICHICHERO, E; CANUTI, L; CANINI, A (2009) Characterisation of the phenolic and flavonoid fractions and antioxidant power of Italian honeys of different botanical origin. *Journal of the Science of Food and Agriculture* 89 (4): 609-616.
- 289. PILJAC-ŽEGARAC, J; STIPCEVIC, T; BELSCAK, A (2009) Antioxidant properties and phenolic content of different floral origin honeys. *JAAS* 1: 43-50.
- 290. PIMENTEL, R; DA COSTA, C; ALUBQUERCE, P; JUNIOR, S (2013) Antimicrobial activity and rutin identification of honey produced by the stingless bee Melipona compressipes manaosensis and commercial honey. *BMC-CAM* 13: 151.
- 291. POPA, D; USTUNOL, Z (2011) Influence of sucrose, high fructose corn syrup and honey from different floral sources on growth and acid production by lactic acid bacteria and bifidobacteria. *INTERNATIONAL JOURNAL OF DAIRY TECHNOLOGY* 64 (2): 247-253.
- 292. POSTMES, T (2001) The treatment of burns and other wounds with honey, *In* Munn, P; Jones, R (eds) *Honey and healing*, IBRA International Bee Research Association; Cardiff, GB; pp 41-47.
- 293. POTSCHINKOVA, P (1999) Apitherapie: Die Heilkraft von Honig and Co. Ehrenwirth Verlag München
- 294. PRASAD, P; KUMAR, P P; SATYAVATHI, K; PRABHAKAR, M C (2010) Comparative studies on anthelmintic activity of natural sweeteners. *Research Journal of Pharmaceutical Biological and Chemical Sciences* 1: 510-514.
- 295. RAHMAN, M M; GAN, S H; KHALIL, M I (2014) Neurological Effects of Honey: Current and Future Prospects. *Evidence-based complementary and alternative medicine*
- 296. RAKHA, M K; NABIL, Z I; HUSSEIN, A A (2008) Cardioactive and vasoactive effects of natural wild honey against cardiac malperformance induced by hyperadrenergic activity 132. *Journal of Medicinal Food* 11 (1): 91-98.
- 297. RAMENGHI, L A; AMERIO, G; SABATINO, G (2001) Honey, a palatable substance for infants: from De Rerum Natura to evidence-based medicine. *European journal of pediatrics* 160 (11): 677-678.
- 298. RASHED, M N; SOLTAN, M E (2004) Major and trace elements in different types of Egyptian mono-floral and non-floral bee honeys. *Journal of Food Composition and Analysis* 17 (6): 725-735.
- 299. RASMUSSEN, C; KREIDER, R; LUNDBERG, J; COWAN, P; GREENWOOD, M; EARNEST, C; ALMADA, A (2000) Analysis of glycemic index and insulin response index of various carbohydrate gels. *FASEB Journal* 14: A489.
- 300. RIVERO-URGELL, M; SANTAMARIA-ORLEANS, A (2001) Oligosaccharides: application in infant food (review). *Early Human Development* 65: 43-52.
- 301. ROMERO-SILVA, S; MIGUEL, A M R; ROMERO-ROMERO, L P; RODRIGUEZ, O; GERARDO, S G C; MOREL, N; LOPEZ-MUNOZ, F J; LIMA-MENDOZA, L A; BRAVO, G (2011) Effects of Honey

- Against the Accumulation of Adipose Tissue and the Increased Blood Pressure on Carbohydrate-Induced Obesity in Rat. *Letters in Drug Design & Discovery* 8 (1): 69-75.
- 302. ROSA, A; TUBEROSO, C I G; ATZERI, A; MELIS, M P; BIFULCO, E; DESSI, M A (2011) Antioxidant profile of strawberry tree honey and its marker homogentisic acid in several models of oxidative stress. *Food Chemistry* 129 (3): 1045-1053.
- 303. ROSENDALE, D; BUTTS, C A; DE GUZMAN, C E; MADDOX, I S; MARTELL, S; MCINTYRE, L; ANSELL, J (2016) Consumption of antimicrobial manuka honey does not significantly perturb the microbiota in the hind gut of mic. *Peer J* e2787
- 304. RUSSELL, K M; MOLAN, P C; WILKINS, A L; HOLLAND, P T (1988) Identification of some antibacterial constituents of New Zealand Manuka honey. *Journal of agricultural and food chemistry* 38 (1): 10-13.
- 305. SAFI, S Z; BATUMALAIE, K; QVIST, R; MOHD YUSOF, K; , I I S (2016) Gelam Honey Attenuates the Oxidative Stress-Induced Inflammatory Pathways in Pancreatic Hamster Cells. *eCam* s http://dx.doi.org/10.1155/2016/5843615
- 306. SAJID, M; AZIM, M (2012) Characterization of the Nematicidal Activity of Natural Honey. *Journal of agricultural and food chemistry* 60 (30): 7428-7434.
- 307. SAMANTA, A; BURDEN, A C; JONES, G R (1985) Plasma glucose responses to glucose, sucrose and honey in patients with diabetes mellitus: an analysis of glycaemic and peak incremental indices. *Diabetic medicine* 2: 371-373.
- 308. SAMARGHANDIAN, S; AFSHARI, J T; DAVOODI, S (2011) Honey induces apoptosis in renal cell carcinoma. *Pharmacognosy Magazine* 7 (25): 46-52.
- 309. SANT'ANA, L D; FERREIRA, A B B; LORENZON, M C A; BERBARA, R L L; CASTRO, R N (2014) Correlation of Total Phenolic and Flavonoid Contents of Brazilian Honeys with Colour and Antioxidant Capacity. *INTERNATIONAL JOURNAL OF FOOD PROPERTIES* 17 (1): 65-76.
- 310. SANZ, M L; POLEMIS, N; MORALES, V; CORZO, N; DRAKOULARAKOU, A; GIBSON, G R; RASTALL, R A (2005) In vitro investigation into the potential prebiotic activity of honey oligosaccharides. *Journal of agricultural and food chemistry* 53 (8): 2914-2921.
- 311. SARIC, G; MARKOVIC, K; VUKICEVIC, D; LEZ, E; HRUSKAR, M; VAHCIC, N (2013) Changes of Antioxidant Activity in Honey after Heat Treatment. *Czech Journal of Food Sciences* 31 (6): 601-606.
- 312. SARIC, G; MARKOVIC, K; MAJOR, N; KRPAN, M; URSULIN-TRSTENJAK, N; HRUSKAR, M; VAHCIC, N (2012) Changes of Antioxidant Activity and Phenolic Content in Acacia and Multifloral Honey During Storage. *Food Technology and Biotechnology* 50 (4): 434-441.
- 313. SAXENA, A K; PHYU, H P; AL-ANI, I M D (2016) Improved spatial learning and memory performance following Tualang honey treatment during cerebral hypoperfusion-induced neurodegeneration. *Journal of Translational Science* 2: 264-271.
- 314. SCHRAMM, D D; KARIM, M; SCHRADER, H R; HOLT, R R; CARDETTI, M; KEEN, C L (2003) Honey with high levels of antioxidants can provide protection to healthy human subjects. *Journal of agricultural and food chemistry* 51: 1732-1735.
- 315. SERT, D; AKIN, N; DERTLI, E (2011) Effects of sunflower honey on the physicochemical, microbiological and sensory characteristics in set type yoghurt during refrigerated storage. *INTERNATIONAL JOURNAL OF DAIRY TECHNOLOGY* 64 (1): 99-107.
- 316. SHAMALA, T R; JYOTHI, Y S; SAIBABA, P (2000) Stimulatory effect of honey on multiplication of lactic acid bacteria under in vitro and in vivo conditions. *Letters in Applied Microbiology* 30 (6): 453-455.
- 317. SHAMSHUDDIN, N S S; ZOHDI, R M (2016) Gelam honey attenuates ovalbumin-induced airway inflammation in a mice model of allergic asthma. *Journal of Traditional and Complementary Medicine* http://dx.doi.org/10.1016/j.jtcme.2016.08.009

- 318. SHARMA, S; SREEJA, V; PRAJAPATI, J B (2016) Development of synbiotic lassi containing honey: Studies on probiotic viability, product characteristics and shelf life. *Indian Journal of Dairy Science*, 69
- 319. SHERLOCK, O; DOLAN, A; ATHMAN, R; POWER, A; GETHIN, G; COWMAN, S; HUMPHREYS, H (2010) Comparison of the antimicrobial activity of Ulmo honey from Chile and Manuka honey against methicillin-resistant Staphylococcus aureus, Escherichia coli and Pseudomonas aeruginosa. *BMC Complementary and Alternative Medicine* 10
- 320. SHETTY, P; MOOVENTHAN, A; NAGENDRA, H R (2016) Does short-term lemon honey juice fasting have effect on lipid profile and body composition in healthy individuals? *Journal of Ayurveda and integrative medicine*, 7: 11-13.
- 321. SHIN, H S; STRASBURG, G M; USTUNOL, Z (2003) Influence of different unifloral honeys on heterocyclic aromatic amine formation and overall mutagenicity in fried ground-beef patties. *Journal of Food Science* 68 (3): 810-815.
- 322. SHIN, H S; USTUNOL, Z (2005) Carbohydrate composition of honey from different floral sources and their influence on growth of selected intestinal bacteria: An in vitro comparison. *Food Research International* 38 (6): 721-728.
- 323. SIDDIQUI, I R (1970) The sugars of honey. *Advances in Carbohydrate Chemistry and Biochemistry* 25: 285-309.
- 324. SLACANAC, V; HARDI, J; LUCAN, M; KUN, S; HAVAS, P; KRSTANOVIC, V (2011) Effect of Honey Addition on Fermentation Activity of Lactobacillus Casei Lc-01 in Cow'S and Goat'S Milk: A Kinetic Study. *Acta Alimentaria* 40 (2): 270-281.
- 325. SONI, S; VAIDYA, D; MEHROTRA, S; SHARMA, S; NANDI, S P (2016) A Comparative Study on Antibacterial and Antioxidant Activity of Honey at Different Processing Stage. *National Academy Science Letters* 39: 435-439.
- 326. SPILIOTI, E; JAAKKOLA, M; TOLONEN, T; LIPPONEN, M; VIRTANEN, V; CHINOU, I; KASSI, E; KARABOURNIOTI, S; MOUTSATSOU, P (2014) Phenolic Acid Composition, Antiatherogenic and Anticancer Potential of Honeys Derived from Various Regions in Greece. *Plos One* 9 (4)
- 327. STEINMANN, B; SANTER, R (2016) Disorders of fructose metabolism. In Inborn metabolic diseases *Inborn Metabolic Diseases*, pp 161-168.
- 328. STRAIT, M J (1997) The effect of liquid or dry honey as a partial replacement for sugar on the baking and keeping qualities of fat reduced muffins. Ph.D. Dissertation; Blacksburg, Virginia, USA Virginia Polytechnic Institute and State University; pp 1-175.
- 329. SWELLAM, T; MIYANAGA, N; ONOZAWA, M; HATTORI, K; KAWAI, K; SHIMAZUI, T; AKAZA, H (2003) Antineoplastic activity of honey in an experimental bladder cancer implantation model: in vivo and in vitro studies. *International journal of urology* 10 (4): 213-219.
- 330. SYAZANA, M S N; HALIM, A S; GAN, S H; SHAMSUDDIN, S (2011) Antiproliferative effect of methanolic extraction of tualang honey on human keloid fibroblasts. *BMC Complementary and Alternative Medicine* 11
- 331. TAKUMA, D T (1955) Honig bei der Aufzucht von Säuglingen. *Monatsschrift für Kinderheilkunde* 103 (2): 160-161.
- 332. TAN, H T; RAHMAN, R A; GAN, S H; HALIM, A S; HASSAN, S A; SULAIMAN, S A; KIRNPAL-KAUR, B S (2009) The antibacterial properties of Malaysian tualang honey against wound and enteric microorganisms in comparison to manuka honey. *BMC Complementary and Alternative Medicine* 9
- 333. TANZI, M G; GABAY, M P (2002) Association between honey consumption and infant botulism. *Pharmacotherapy* 22 (11): 1479-1483.

- 334. TAORMINA, P J; NIEMIRA, B A; BEUCHAT, L R (2001) Inhibitory activity of honey against foodborne pathogens as influenced by the presence of hydrogen peroxide and level of antioxidant power. *International Journal of Food Microbiology* 69 (3): 217-225.
- 335. TEJPAL, D; GOYAL, N (2009) Effect of Inulin, Honey and Gum Acacia on Growth of Human Faecal Potential Probiotic Lactobacilli. *The IUP Journal of Life Sciences* 3: 29-34.
- 336. TEMARU, E; SHIMORA, S; AMANO, K; KARASAWA, T (2007) Antibacterial activity of honey from stingless honeybees. *Pol.J.Microbiol.* 56: 281-285.
- 337. TENORE, G C; RITIENI, A; CAMPIGLIA, P; NOVELLINO, E (2012) Nutraceutical potential of mono.oral honeys produced by the Sicilian black honeybees (Apis mellifera ssp. sicula). *Food and Chemical Toxicology* 50 (6): 1955-1961.
- 338. TERRAB, A; GONZALEZ, A G; DIEZ, M J; HEREDIA, F J (2003) Mineral content and electrical conductivity of the honeys produced in Northwest Morocco and their contribution to the characterisation of unifloral honeys. *Journal of the Science of Food and Agriculture* 83 (7): 637-643.
- 339. TOMÁS-BARBERÁN, F A; MARTOS, I; FERRERES, F; RADOVIC, B S; ANKLAM, E (2001) HPLC flavonoid profiles as markers for the botanical origin of European unifloral honeys. *Journal of the Science of Food and Agriculture* 81 (5): 485-496.
- 340. TROPP, C (1957) Der Honig und seine Bedeutung in der Säuglings- und Kinderernährung. *Der Landarzt* 33 (9): 250-252.
- 341. TRUCHADO, P; GIL-IZQUIERDO, A; TOMAS-BARBERAN, F; ALLENDE, A (2009) Inhibition by Chestnut Honey of N-Acyl-L-homoserine Lactones and Biofilm Formation in Erwinia carotovora, Yersinia enterocolitica, and Aeromonas hydrophila. *Journal of agricultural and food chemistry* 57 (23): 11186-11193.
- 342. TRUCHADO, P; LOPEZ-GALVEZ, F; GIL, M I; TOMAS-BARBERAN, F A; ALLENDE, A (2009) Quorum sensing inhibitory and antimicrobial activities of honeys and the relationship with individual phenolics. *Food Chemistry* 115 (4): 1337-1344.
- 343. TSIAPARA, A; JAAKKOLA, M; CHINOU, I; GRAIKOU, K; TINA TOLONEN, V V A P M (2009) Bioactivity of Greek honey extracts on breast cancer (MCF-7), prostate cancer (PC-3) and endometrial cancer (Ishikawa) cells: Profile analysis of extracts. *Food Chemistry* 116: 702-708.
- 344. TURKMEN, N; SARI, F; POYRAZOGLU, E S; VELIOGLU, Y S (2006) Effects of prolonged heating on antioxidant activity and colour of honey. *Food Chemistry* 95 (4): 653-657.
- 345. USTUNOL, Z (2000) The effect of honey on the growth of bifidobacteria: report for the National honey board.: 1-8.
- 346. USTUNOL, Z; GANDHI, H (2001) Growth and viability of commercial Bifidobacterium spp. in honey-sweetened skim milk. *Journal of Food Protection* 64 (11): 1775-1779.
- 347. VARGA, L (2006) Effect of acacia (*Robinia pseudo-acacia* L.) honey on the characteristic microflora of yogurt during refrigerated storage. *International Journal of Food Microbiology* 108 (2): 272-275.
- 348. VELA, L; DE LORENZO, C; PÉREZ, R A (2007) Antioxidant capacity of Spanish honeys and its correlation with polyphenol content and other physicochemical properties. *Journal of the Science of Food and Agriculture* 87 (6): 1069-1075.
- 349. WANG, X H; ANDRAE, L; ENGESETH, N J (2002) Antimutagenic effect of various honeys and sugars against Trp-p-1. *Journal of agricultural and food chemistry* 50 (23): 6923-6928.
- 350. WANG, X H; GHELDOF, N; ENGESETH, N J (2004) Effect of processing and storage on antioxidant capacity of honey. *Journal of Food Science* 69 (2): C96-C101.

- 351. WATANABE, K; RAHMASARI, R; MATSUNAGA, A; HARUYAMA, T; KOBAYASHI, N (2014) Antiinfluenza Viral Effects of Honey In Vitro: Potent High Activity of Manuka Honey. *Archives of Medical Research* 45 (5): 359-365.
- 352. WEN, C T P; HUSSEIN, S Z; ABDULLAH, S; KARIM, N A; MAKPOL, S; YUSOF, Y A M (2012) Gelam and Nenas Honeys Inhibit Proliferation of HT 29 Colon Cancer Cells by Inducing DNA Damage and Apoptosis while Suppressing Inflammation. *Asian Pacific Journal of Cancer Prevention* 13 (4): 1605-1610.
- 353. WESTON, R J; MITCHELL, K R; ALLEN, K L (1999) Antibacterial phenolic components of New Zealand manuka honey. *Food Chemistry* 64 (3): 295-301.
- 354. WHITE, J W; SUBERS M.H. (1964) Studies on honey inhibine. 3. Effect of heat. *Journal of Apicultural Research* 3: 45-50.
- 355. WHITE, J W; SUBERS M.H. (1964) Studies on honey inhibine. 4. Destruction of the peroxide accumulation system by light. *Journal of Food Science* 29: 819-828.
- 356. WHITE, J W; SUBERS, M H (1963) Studies on honey inhibine. 2. A chemical assay. *Journal of Apicultural Research* 2 (3): 93-100.
- 357. WHITE, J W; SUBERS, M H; SCHEPARTZ, A J (1963) The identification of inhibine, the antibacterial factor in honey, as hydrogen peroxide and its origin in a honey glucose-oxidase system. *Biochimica et Biophysica Acta* 73: 57-70.
- 358. WILKINSON, J M; CAVANAGH, H (2005) Antibacterial Activity of 13 Honeys Against Escherichia coli and Pseudomonas aeruginosa. *J.Med.Food* 8: 100-103.
- 359. WILLERSON, J; RIDKER, P (2004) Inflammation as a Cardiovascular Risk Factor. Circulation 109: II2-II10.
- 360. WOO, K S; YONG-HO, C; EUN-MI, J (2009) Review of antioxidant activity and antibacterial capacity of Koreand produced black locust honey and chestnut honey, *Proceedings of the 9th international conference on Apitherapy Health Care and International Forum of Apitherapy and Bee Products, Asoam Apicultural Association*, Nopburee Press, Chiang Mai, Thailand, 14.Nov.2009: pp 30-39.
- 361. WU, Q (2011) Antimicrobial effect of Manuka and Kanuka honey alone and in combination with the bioactives against the growth of Propionbacterium acnes ATCC 6919. Massey University Albany New Zealand; pp.383pp.
- 362. XIAO, J; LIU, Y; XING, F; LEUNG, T M; LIONG, E C; TIPOE, G L (2016) Bee's honey attenuates non-alcoholic steatohepatitis-induced hepatic injury through the regulation of thioredoxin-interacting protein–NLRP3 inflammasome pathwa. *European journal of nutrition*, 55: 1465-1477.
- 363. YATSUNAMI, K; ECHIGO, T (1984) Antibacterial action of honey and royal jelly (japanisch). *Honeybee Science* 5 (3): 125-130.
- 364. YILDIZ, O; KARAHALIL, F; CAN, Z; SAHIN, H; KOLAYLI, S (2014) Total monoamine oxidase (MAO) inhibition by chestnut honey, pollen and propolis. *Journal of Enzyme Inhibition and Medicinal Chemistry* 29 (5): 690-694.
- 365. YUN, Y W (1996) Fructooligosaccharides occurrence, preparation and application. *Enzyme and microbial technology* 19: 107-117.
- 366. ZAID.S.; SULAIMAN, S; SIRAJUDEEN, K; OTHMAN, N (2010) The Effects of Tualang honey on Female Reproductive Organs, Tibia Bone and Hormonal Profile in Ovariectomised Rats animal model for menopause. *BMC-CAM* 10:82: doi:10.1186/1472-6882-10-82.
- 367. ZAKARIA N; AHMAD, N; HASHIM, S; ADNAN, L; SHARIFF, M; MOHAMAD, N; MAT, K; ABU BAKAR N (2015) Analgesic effect of honey bioactive compounds and its role in reducing morphine tolerance. *Journal of Applied Pharmaceutical Science* DOI: 10.7324/JAPS.2015.501124

- 368. ZEINA, B; OTHMAN, O; AL-ASSAD, S (1996) Effect of honey versus thyme on Rubella virus survival in vitro. *Journal of Alternative and Complementary Medicine* 2 (3): 345-348.
- 369. ZEINA, B; ZOHRA, B I; AL ASSAD, S (1997) The effects of honey on Leishmania parasites: an in vitro study. *Tropical Doctor* 27 Suppl 1: 36-38.
- 370. ZHAO, X; ZHOU, Z J; HAN, Y; WANG, Z Z; FAN, J; XIAO, H Z (2013) Isolation and identification of antifungal peptides from Bacillus BH072, a novel bacterium isolated from honey. *Microbiological Research* 168 (9): 598-606.